

Service Parts Diagrams

For Model: UF65-SB800 UF65w-SB800

Service Parts Diagrams Revision History

Revision 1 - March, 2011

New document

Revision 2 - July, 2011

- Add FRU-UF65-PJR, FRU-UF65w-PJR, FRU-MODULE-ECP-SBX8 and 52-00767-20
- Adjust lamp to a 1000 hour/one year warranty
- Remove 20-01304-21 and 20-01306-21

Revision 3 - August, 2014

Add 20-01301-21

Standard Warranty Terms

The projector and extended control panel (ECP) have a three-year limited equipment warranty. The UF65/UF65w projector lamp has a 1000 hour/one year warranty.

First Customer Ship: December, 2010



CANADA

Support +1.403.228.5940 or Toll Free 1.866.518.6791 (Canada/U.S.)

Support Fax +1.403.806.1256

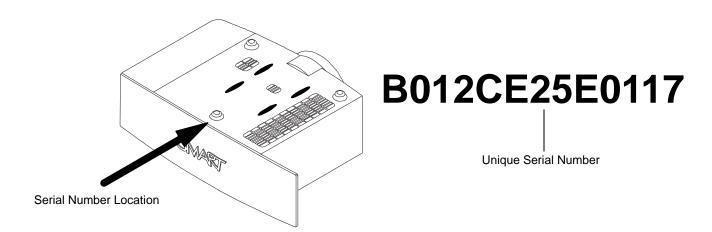
ServiceParts@smarttech.com www.smarttech.com

Service Parts Diagrams for the UF65-SB800 and UF65w-SB800

Identifying Your Product Using the Serial Number	
Ordering Parts	
Assembly, Projector Mount, UF65/UF65w (Part No. 20-01301-21)	
UF65/UF65w Projector	
FRU, Extended Connection Panel Kit, SBX800i4 (Part No. FRU-ECP-SBX800i4)	
Optional SBX8 Series Control Cable (Part No. SBX8-CTRL)	

Identifying Your Product Using the Serial Number

To make sure that you have the correct service parts diagrams, you must verify the serial number of your UF65/UF65w Projector. When mounted on the boom the serial number will be visible on the top of the projector. An example of the serial number format is shown below.



Ordering Parts

Customers

To order any of the parts in these service parts diagrams, contact your local reseller. To find a reseller near you, visit www.smarttech.com\where.

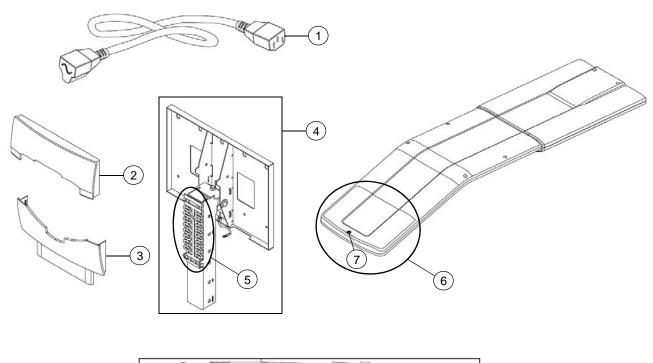
Dealers and Distributors

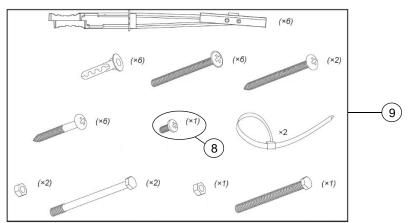
For specific technical and pricing enquiries in regards to these diagrams please contact our service parts department. Pricing is also available on-line via the SOURCE website (source.smarttech.com).

E-mail: serviceparts@smarttech.com

Phone: 1.888.42.SMART International: +1.403.245.0333

Assembly, Projector Mount, UF65/UF65w (Part No. 20-01301-21)

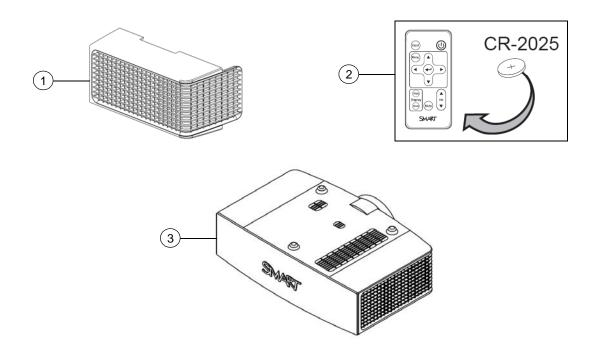




Item	Part No.	Qty	Description
1	93-00630-20	1	Cable, power, North America, 14' 9" (4.5 m) NOTE: Not included with part number 20-01301-21.
1	93-00632-20	1	Cable, power, United Kingdom, 14' 9" (4.5 m) NOTE: Not included with part number 20-01301-21.
1	93-00631-20	1	Cable, power, Europe, 14' 9" (4.5 m) NOTE: Not included with part number 20-01301-21.
1	93-00629-20	1	Cable, power, Australia, 14' 9" (4.5 m) NOTE: Not included with part number 20-01301-21.
1	93-00634-20	1	Cable, power, Japan, 14' 9" (4.5 m) NOTE: Not included with part number 20-01301-21.

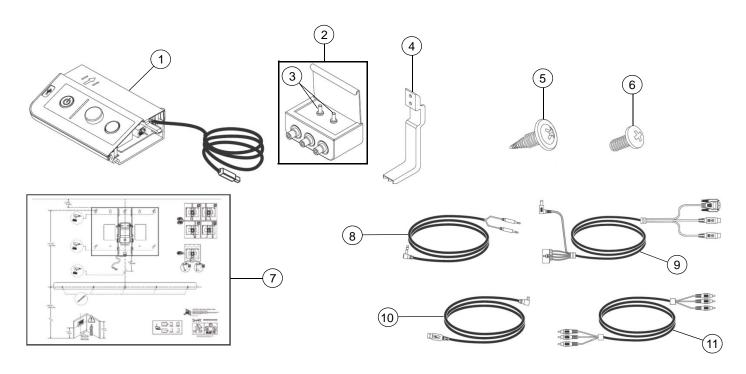
1	93-00633-20	1	Cable, power, China, 14' 9" (4.5 m) NOTE: Not included with part number 20-01301-21.
1	93-00670-20	1	Cable, power, Korea, 14' 9" (4.5 m) NOTE: Not included with part number 20-01301-21.
2	52-00611-20	1	Base, upper wall
3	52-00612-20	1	Base, lower wall
4	20-01016-23	1	Assembly, boom, rear NOTE: Includes item 5.
5	51-00735-21	1	Strap, limit NOTE: Contact Technical Support to discuss replacement.
6	52-00605-20	1	Access door, projector position adjustment
7	30-01190-20	1	Screw, M4 x 12 mm, Phillips, pan head
8	30-01177-20	1	Screw, M5 x 10 mm, Phillips, pan head NOTE: For attaching the projector to the boom.
9	20-01324-21	1	Kit, mounting hardware, UF65/UF65w NOTE: Includes item 8.

UF65/UF65w Projector



Item	Part No.	Qty	Description
1	52-00633-20	1	Cover, cable, UF65/UF65w projector NOTE: Comes attached to the UF65/UF65w projector.
2	03-00131-20	1	Remote control NOTE: Battery not included with replacement remotes.
3	FRU-UF65-PJR	1	FRU, UF65 projector only NOTE: Includes projector and items 1, 2.
3	FRU-UF65w-PJR	1	FRU, UF65w projector only NOTE: Includes projector and items 1, 2.
Not shown	52-00767-20	1	Door, lamp cover, UF55, UF65 NOTE: Comes attached to the UF65/UF65w projector.
Not shown	20-01032-20	1	Replacement Lamp for UF65 and UF65w Projectors

FRU, Extended Connection Panel Kit, SBX800i4 (Part No. FRU-ECP-SBX800I4)



Item	Part No.	Qty	Description
1	FRU-MODULE- ECP-SBX8	1	FRU, extended control panel pen tray module, SBX8
2	20-01355-20	1	Assembly, master control panel (MCP), RCA connector pod NOTE: Includes two pieces of item 3.
3	30-01284-20	2	Screw, M4 x 16 mm, pelatized, hex, button head
4	52-00731-20	1	Bracket, support, master control panel (MCP)
5	30-00934	2	Screw, No. 8 x 5/16", trim, Phillips, wafer head
6	30-01343-20	2	Screw, No. 4 x 3/8", Phillips, pan head, for plastics
7	99-01071-21	1	Template, mounting, UF65/UF65w
8	93-00811-20	1	Cable, audio, right angle 3.5 mm male to dual 3.5 mm male, 10'6" (3.2 m)
9	93-00809-20	1	Cable, harness, master control panel (MCP), 12'2" (3.7 m)
10	93-00807-20	1	Cable, right angle USB Min-B to USB A, 16'5" (5.0 m)
11	93-00817-20	1	Cable, triple RCA to triple RCA, 12'2" (3.7 m)

Optional SBX8 Series Control Cable (Part No. SBX8-CTRL)

