

# Service Parts Diagrams

For Model: U100-SB800 U100w-SB800

### **Service Parts Diagrams Revision History**

#### Revision 1 - May 5, 2015

New document

#### Revision 2 - October 5, 2015

• Add 1027020, 1027022, 1027019, 1027057, 1027021, 1027009, 1027086 and 1027015

#### **Standard Warranty Terms**

The projector and extended control panel (ECP) have a three-year limited equipment warranty. The U100/U100w projector lamp has a 1000-hour/one-year warranty.

First Customer Ship: May, 2015



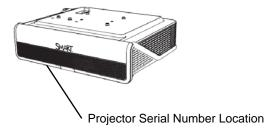
SMART Technologies 3636 Research Road NW Calgary, AB T2L 1Y1 CANADA Support +1.403.228.5940 or Toll Free 1.866.518.6791 (Canada/U.S.) Support Fax +1.403.806.1256 www.smarttech.com/contactserviceparts www.smarttech.com

© 2015 SMART Technologies ULC. All rights reserved. SMART Board, smarttech and the SMART logo are trademarks or registered trademarks of SMART Technologies ULC in the U.S. and/or other countries. All other third-party product and company names are for identification purposes only and may be trademarks of their respective owners. Contents are subject to change without notice. 10/2015.

Identifying Your Product Using the Serial Number	1
Ordering Parts	1
U100/U100w Parts	2
Optional Projector Mounting Hardware Kit Assembly (Part No. 1013576)	4
Assembly, SB800 Extended Control Panel for U100 and U100w (Part No. 1026837)	5
Optional Control Cable for SB800 Series (Part No. SBX8-CTRL)	6
Optional Video Connector Kit Assembly for SB800 Series (Part No. 20-01496-20)	6
Optional MCP Moulded RCA Connector Pod Assembly (Part No. 1016404)	6

# **Identifying Your Product Using the Serial Number**

To make sure that you have the correct service parts diagrams, you must verify the serial number of your U100-SB800 or U100w-SB800. When mounted, the projector serial number will be visible on the bottom of the projector just below the projector lens. An example of the serial number format is shown below.





## **Ordering Parts**

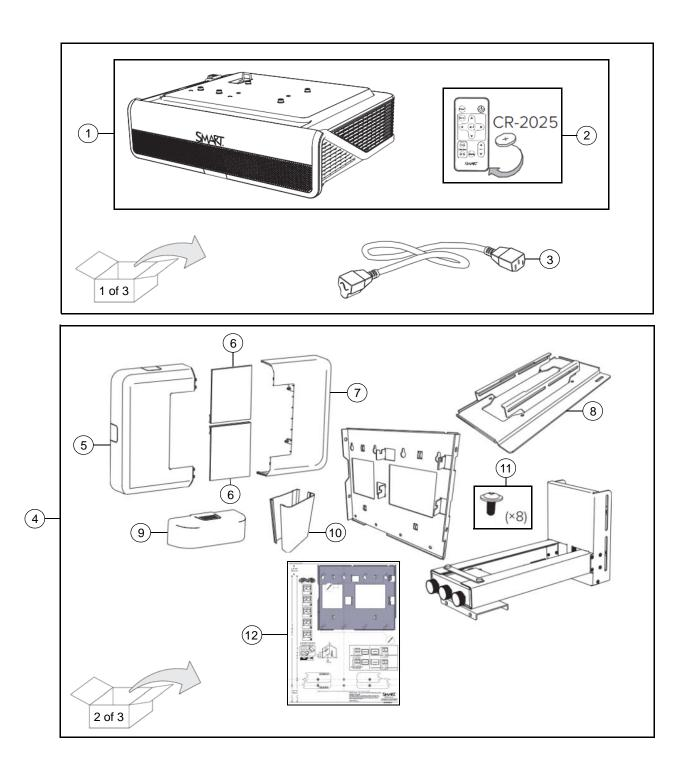
#### Customers

To order any of the parts in these service parts diagrams, contact your local reseller. To find a reseller near you, visit www.smarttech.com/where.

#### **Dealers and Distributors**

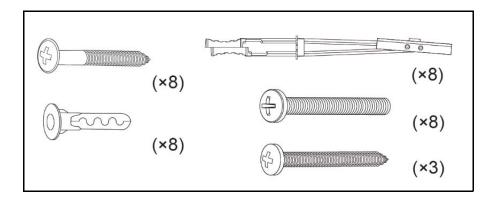
For specific technical and pricing enquiries in regards to these diagrams please contact our service parts department. Pricing is also available on-line via the SOURCE website (source.smarttech.com).

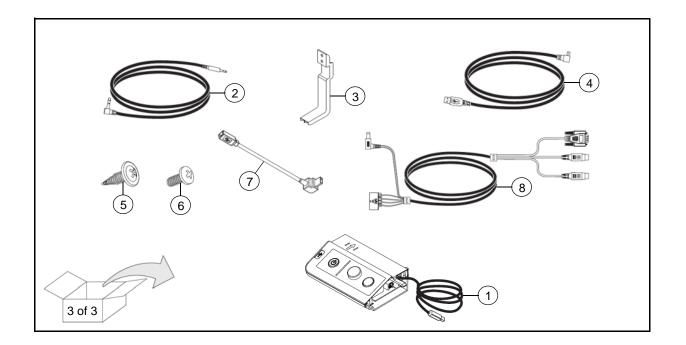
Web Form:www.smarttech.com/contactservicepartsPhone:1.888.42.SMARTInternational:+1.403.245.0333



ltem	Part No.	Qty	Description
1	FRU-U100-PJR	1	FRU, U100 projector only <b>NOTE:</b> Includes projector and item 2.
1	FRU-U100w-PJR	1	FRU, U100w projector only <b>NOTE:</b> Includes projector and item 2.

2	03-00131-20	1	Remote control NOTE: Battery not included with replacement remotes.
3	93-00630-20	1	Cable, power, North America, 14' 9" (4.5 m)
3	93-00632-20	1	Cable, power, United Kingdom, 14' 9" (4.5 m)
3	93-00631-20	1	Cable, power, Europe, 14' 9" (4.5 m)
3	93-00629-20	1	Cable, power, Australia, 14' 9" (4.5 m)
3	93-00634-20	1	Cable, power, Japan, 14' 9" (4.5 m)
3	93-00633-20	1	Cable, power, China, 14' 9" (4.5 m)
3	1018970	1	Cable, power, India, 14' 9" (4.5 m)
3	1018971	1	Cable, power, Saudi Arabia, 14' 9" (4.5 m)
3	1018972	1	Cable, power, Brazil, 14' 9" (4.5 m)
3	1025603	1	Cable, power, Chile and Italy, 14' 9" (4.5 m)
4	1026830	1	Assembly, mounting system, U100-U100w projection system
5	1027020	1	Wall cover, left, mounting system, projector, U100-U100w
6	1027022	2	Assembly, cover, boom arm slot, mounting system, projector, U100-U100w
7	1027019	1	Wall cover, right, mounting system, projector, U100-U100w
8	1027057	1	Projector holder plate, projector mounting system, U100-U100w
9	1027021	1	Cap, end, boom arm, mounting system, projector, U100-U100w
10	1027009	1	Cable channel kit for U100-U100w projector
11	1027086	1	Hardware, projector attachment, U100-U100w <b>NOTE:</b> Used to attach the projector holder plate to the projector and to attach the projector holder plate to the boom arm.
12		1	Mounting template, projector, U100-U100w, SB8 and SBM6 boards <b>NOTE:</b> Can be downloaded via the following link: www.smarttech.com/kb/170887
Not shown	1026952	1	Replacement lamp for U100 and U100w projectors
Not shown	1027015	1	Hardware, boom attachment, U100-U100w <b>NOTE:</b> Used to attach the wall plate to the boom arm.



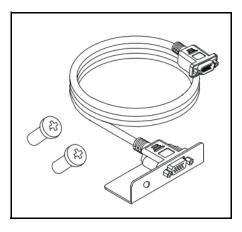


ltem	Part No.	Qty	Description
1	FRU-MODULE- ECP-SBX8	1	FRU, extended control panel pen tray module, SBX8
2	1019686	1	Cable, audio, right angle 3.5 mm male to 3.5 mm male, 13'5" (4.1 m)
3	52-00731-20	1	Bracket, support, master control panel (MCP)
4	93-00807-20	1	Cable, right angle USB Mini-B to USB A, 16' 5" (5.0 m)
5	30-00934	2	Screw, No. 8 × 5/16", trim, Phillips, wafer head
6	30-01343-20	2	Screw, No. 4 × 3/8", Phillips, pan head, for plastics
7	1016373	1	Cable, right angle USB Mini-B to USB B, 6" (15 cm)
8	93-00815-21	1	Cable, harness, master control panel (MCP), 9' 6" (2.9 m)

**Optional Control Cable for SB800 Series (Part No. SBX8-CTRL)** 



Optional Video Connector Kit Assembly for SB800 Series (Part No. 20-01496-20)



Optional MCP Moulded RCA Connector Pod Assembly (Part No. 1016404)

