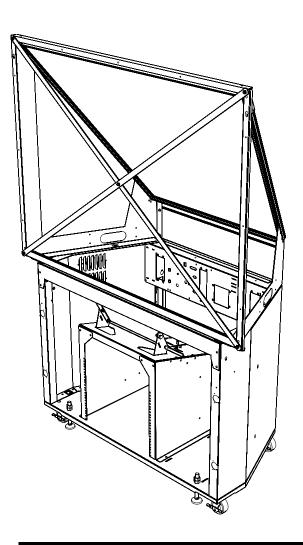
In-Wall Rear Projection

SNART Board





Service Parts Diagrams

For Model:

2876-DV (includes 1810-DV) 2976-DV (includes 1910-DV)

Service Parts Diagrams Revision History

Revision 1 - February, 2007

New document

Revision 2 - July, 2007

• Add reference to R2 serial number

Revision 3 - February, 2009

Change 30-545 to 30-00545-20

Standard Warranty Terms

Base Product: 2 years

Projector: 2 years or equivalent to 8 hours a day 5 days a week

Lamp: 90 days or 500 hours

Accessories: 1 year

First Customer Ship: August, 2006



Calgary, AB T2L 1Y1

CANADA

Support +1.403.228.5940 or Toll Free 1.866.518.6791 (Canada/U.S.)


Support Fax +1.403.806.1256

ServiceParts@smarttech.com www.smarttech.com



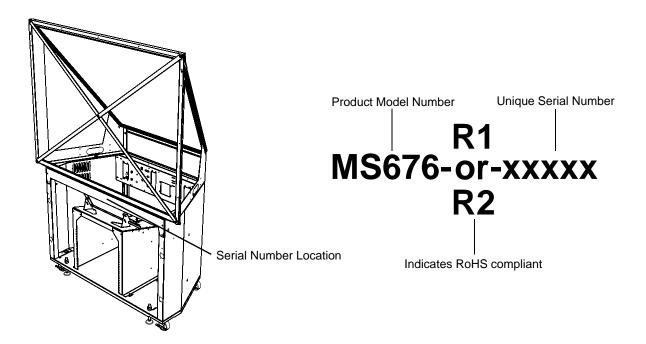
Service Parts Diagrams for the In-Wall *Rear Projection* SMART Board[™] 2876-DV and 2976-DV Interactive Whiteboard with NEC VT670 or VT676 projector

Identifying Your Product Using the Serial Number	1
To Order Parts	1
Major Components	2
Projector NEC VT670/676	
Projector Platform for the NEC VT670/676	
Mirror Stand for the NEC VT670/676	
Accessories	
Optional Accessories	



Identifying Your Product Using the Serial Number

To make sure that you have the correct Service Parts Diagrams, you must verify the serial number of your SMART product.



For non-RoHS compliant models, the serial number will match this format: MS676-xxxxx.

For RoHS compliant (Europe) models, the serial number will match this format: MS676-R1-xxxxx.

For RoHS compliant (Europe and China) models, the serial number will match this format: MS676-R2-xxxxx.

To Order Parts

Customers

To order any parts from these service parts diagrams, please contact your local reseller. To find a reseller near you, visit www.smarttech.com/where.

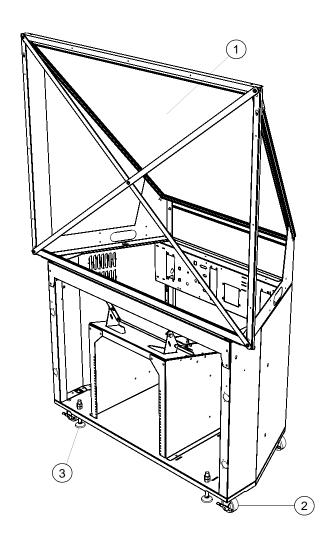
For Dealers and Distributors

For specific technical and pricing enquiries in regards to these diagrams please contact our service parts department. Pricing is also available on-line via the SOURCE website (source.smarttech.com)

E-mail: serviceparts@smarttech.com

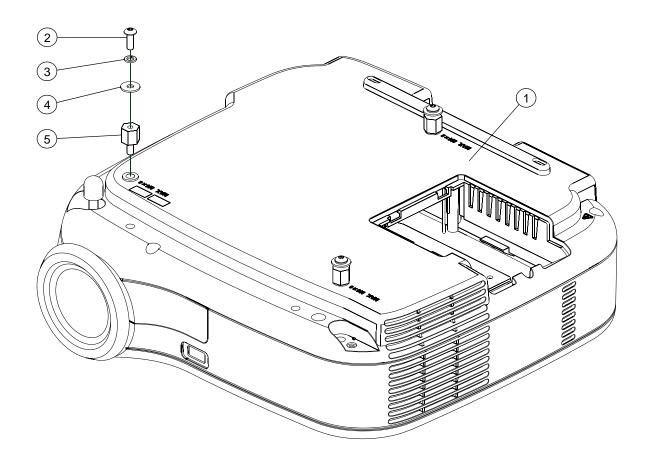
Phone: 1.888.42.SMART International: +1.403.245.0333

Major Components



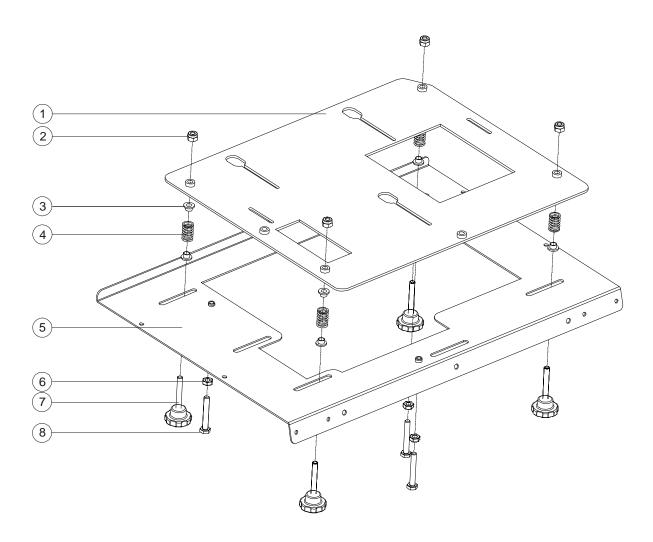
Item	Part No.	Qty	Description
1	20-00023-20	1	Large mirror, assembly
2	10-015	4	Caster, 3", black, top locking
3	30-549	4	Leveling pad, nylon, 2"
Not shown	WRPSB1910-DV	1	In-Wall Rear Projection SMART Board 1910, screen and pen tray, comes with the 2976 mirror stand NOTE: Refer to the 1910-DV parts diagrams.
Not shown	WRPSB1810-DV	1	In-Wall Rear Projection SMART Board 1810, screen and pen tray, comes with the 2876 mirror stand NOTE: Refer to the 1810-DV parts diagrams.

Projector NEC VT670/676



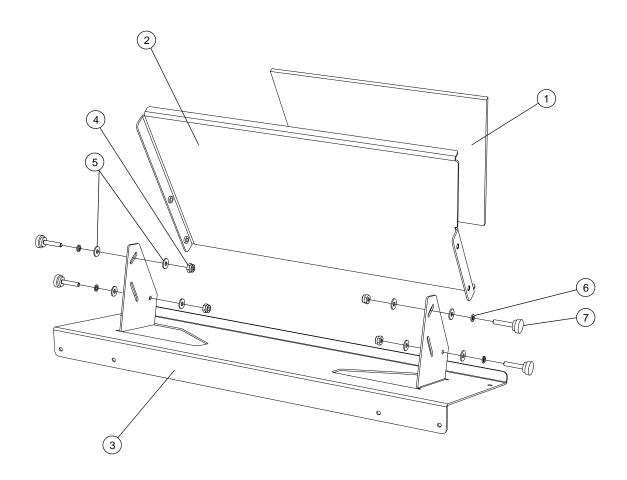
Item	Part No.	Qty	Description
1	FRU-NEC670	1	Replacement NEC VT670 Projector with SMART Lens. NOTE: Does not include accessories, mounting plate or hardware. Call Technical Support to discuss repair or replacement options.
1	FRU-NEC676	1	Replacement NEC VT676 Projector with SMART Lens. NOTE: Does not Include accessories, mounting plate or hardware. Call Technical Support to discuss repair or replacement options.
2	30-00866	3	Screw, M4 x 12 mm, TORX®, security, button head
3	30-00451-20	3	Washer, M4, split, lock
4	30-00756	3	Washer, M4, fender
5	30-00909	3	Spacer, M4 x 10 mm, male-female, hex

Projector Platform for the NEC VT670/676



Item	Part No.	Qty	Description
1	51-00440-00	1	Plate, projector, for the NEC VT670/676
2	30-00116-20	4	Nut, 1/4"-20, hex, locking, nylon
3	30-362	8	Washer, 1/4", shoulder, nylon
4	30-00434-20	4	Spring, 1 1/2" x 15/32"
5	51-00390-20	1	Plate, top, projector platform, for the NEC VT670/676
6	30-00746-20	3	Nut, 1/4"-20, hex
7	30-00545-20	4	FRU, screw, 1/4"-20 x 2 1/4", hex, cap head, with knob
8	30-00733-20	3	Bolt, 1/4"-20 x 1 3/4", hex

Mirror Stand for the NEC VT670/676



Item	Part No.	Qty	Description
1	53-00012-01	1	Mirror, small
2	51-00203-20	1	Holder, small mirror
3	51-00450-00	1	Plate, mirror mount
4	30-00079-20	4	Nut, 10-32, hex, locking, nylon
5	30-00781	8	Washer, No. 10, flat
6	30-00304-20	4	Washer, No. 10, split, lock
7	30-00757	4	Screw, 10-32 x 1", thumb

Accessories

Part No.	Qty	escription		
93-00504-20	1	Cable, video, HD15 male to HD15 male, 10' (3.1 m) NOTE: Video cable from projector to computer.		
93-00582-20	1	Cable, power, IEC 32-C14 to IEC 320-C7, 3' (91 cm) NOTE: Connects projector power to AC power cable.		
78-00029	1	Hex key, TORX™		
78-00037	1	Driver, nut, 7/16"		
78-00034	1	Wrench, 7/16"		

Optional Accessories

Part No.	Qty	Description	
01-00161	1*	Projector Lamp VT75LP for NEC VT470/VT670/VT676	
03-00070	1*	Replacement NEC VT670 Projector with SMART Lens. NOTE: Includes accessories, does not include mounting plate or hardware. Call Technical Support to discuss repair or replacement options.	
03-00092-20	1*	Replacement NEC VT676 Projector with SMART Lens. NOTE: Includes accessories, does not include mounting plate or hardware. Call Technical Support to discuss repair or replacement options.	

^{*} Refer to the product price list.