SNART Board 600i

interactive whiteboard system



Service Parts Diagrams

For Model: UF35

Service Parts Diagrams Revision History

Revision 1 - May, 2007

New document

Revision 2 - December, 2007

Add part number 01-00228

Standard Warranty Terms

Base product: 2 years

First Customer Ship: January, 2006



SMART Technologies

1207 – 11 Avenue SW, Suite 300 Calgary, AB T3C 0M5 CANADA Support +1.403.228.5940 or Toll Free 1.866.518.6791 (Canada/U.S.) Support Fax +1.403.806.1256

ServiceParts@smarttech.com www.smarttech.com

© 2007 SMART Technologies ULC. All rights reserved. SMART Board and the SMART logo are trademarks of SMART Technologies ULC in the U.S. and/or other countries. Phillips is a registered trademark of the Phillips Screw Company. All other third-party product and company names may be trademarks of their respective owners. Contents are subject to change without notice. 12/2007.

Service Parts Diagrams for the Unifi Projector - Model UF35

Identifying Your Product Using the Serial Number	
Ordering Parts	
UF35 Parts	
UF35 Mounting Hardware	
IIF35 Connection Cables	

Identifying Your Product Using the Serial Number

To make sure that you have the correct service parts diagrams, you must verify the serial number of your Unifi Projector. For model UF35, the serial number is located on the right side of the projector. An example of the serial number format is shown below.



Ordering Parts

Customers

To order any of the parts in these service parts diagrams, contact your local reseller. To find a reseller near you, visit www.smarttech.com\where.

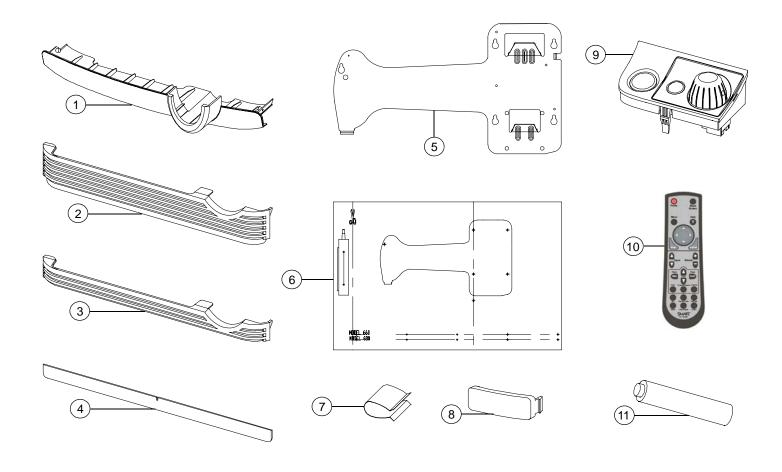
Dealers and Distributors

For specific technical and pricing enquiries in regards to these diagrams please contact our service parts department. Pricing is also available on-line via the SOURCE website (source.smarttech.com).

E-mail: serviceparts@smarttech.com

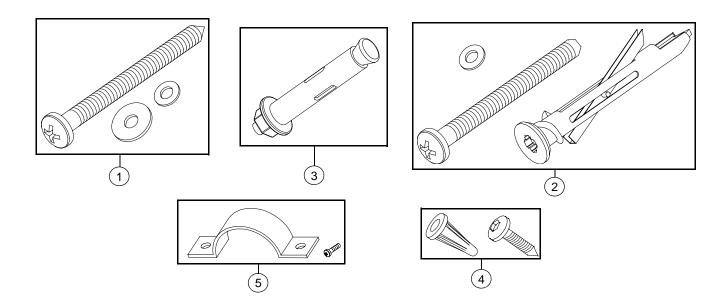
Phone: 1.888.42.SMART International: +1.403.245.0333

UF35 Parts



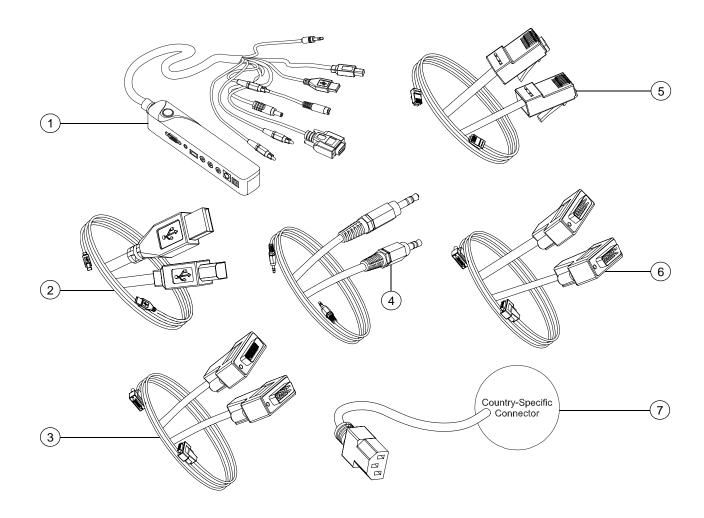
Item	Part No.	Qty	Description
1	20-00854-20	1	Cover, base, input/output NOTE: Includes screws for mounting.
2	52-00410-20	1	Cover, wire, SMART Board 680i
3	52-00417-20	1	Cover, wire, SMART Board 660i
4	52-00419-20	1	Strip, foam NOTE: Attaches to wire cover.
5	51-00633-20	1	Plate, mounting, wall
6	99-00716-00	1	Template, mounting, paper
7	30-01094-20	1	Clip, wire cover, set of 2 NOTE: Attaches the wire cover to the cover, base, input/output.
8	52-00399-00	1	Cover, base, level adjustment screws
9	20-00782-00	1	Module, control, pen tray
10	03-00087	1	Remote, control, UF35
11	01-064	2	Battery, AA
Not shown	01-00228	1	Replacement Lamp A for Unifi 35 projector

UF35 Mounting Hardware



Item	Part No.	Qty	Description
1	20-00859-20	1	Kit, mounting, screw, wood NOTE: Includes 6 wood screws, 6 small washers, and 1 large washer.
2	20-00860-20	1	Kit, mounting, anchor, drywall NOTE: Includes 6 drywall anchors, 6 screws, 6 small washers.
3	20-00861-20	1	Kit, mounting, anchor, concrete, set of 6
4	20-00862-20	1	Kit, mounting, extended connection panel NOTE: Includes 2 drywall anchors and 2 screws.
5	20-00863-20	1	Kit, mounting, strain relief, extended connection panel NOTE: Includes strain relief bracket and 2 screws.

UF35 Connection Cables



Item	Part No.	Qty	Description
1	03-00094-20	1	Extended connection panel (ECP), 9' 10" (3 m)
2	93-00601-20	1	Cable, USB, A-B, 6' (1.8 m)
3	93-00603-20	1	Cable, video, HD15 male to DVI male, 9' 10" (3 m)
4	93-00604-20	1	Cable, audio, 3.5mm male to 3.5mm male, 6' (1.8 m)
5	93-00570-20	1	Cable, I ² C, 49" (19.3 cm), 600i control panel module to pen tray
6	93-00602-20	1	Cable, video, HD15 male to HD15 male, 6' (1.8 m)
7	93-00572-00	1	Cable, power, North America, 14' 9" (4.5 m)
7	93-00573-00	1	Cable, power, United Kingdom, 14' 9" (4.5 m)
7	93-00574-00	1	Cable, power, European, 14' 9" (4.5 m)