SMART Board™ 660i3, 680i3, SBD680i3, 660i2 and 680i2 Interactive Whiteboard System Floor Stands

Specifications - Model FS600i3

Physical Specifications

Size

Free-Standing Installation 50 3/4" W × 96" H × 54 3/8" D

 $(128.9 \text{ cm} \times 243.8 \text{ cm} \times 138.1 \text{ cm})$

Wall-Tethered Installation 50 3/4" W × 96" H × 35" D

 $(128.9 \text{ cm} \times 243.8 \text{ cm} \times 88.9 \text{ cm})$

Weight

Free-Standing Installation 206 lb. (93.4 kg)
Wall-Tethered Installation 176 lb. (79.8 kg)

Shipping Size

Box 26 7/8" W × 8 5/16" H × 54" D

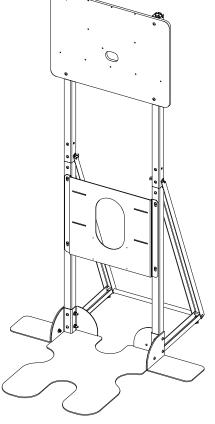
 $(68.3 \text{ cm} \times 21.1 \text{ cm} \times 137.2 \text{ cm})$

Pallet 30" W × 5" H × 56" D

 $(76.2 \text{ cm} \times 12.7 \text{ cm} \times 142.2 \text{cm})$

Shipping Weight

1 unit 225 lb. (102.1 kg)



All dimensions +/- 1/8" (0.3 cm). All weights +/- 2 lb. (0.9 kg).

NOTE: See the SMART Board <u>660i3</u>, <u>680i3</u>, <u>SBD680i3</u>, <u>660i2</u> and <u>680i2</u> interactive whiteboard system specifications for interactive product weights, shipping sizes and shipping weights.

Features

Stability Two steel support flanges and a rear support structure or wall tether keep the stand in place

when in use.

Mobility Includes two attachable casters for transporting the unit when partially disassembled

Materials Powder-coated steel and MDF plate with melamine

Installation NotesUse the appropriate hardware for your wall type (not included) when attaching the wall tether.

Two people are required to safely assemble the floor stand and install your interactive

whiteboard system.

Certifications CE, CSA

Warranty One year, limited equipment warranty

Specifications - Model FS600i3

SMART Order Numbers

FS600i3 Floor stand for SMART Board 660i3, 680i3, 660i2 and 680i2 interactive whiteboard systems

SB660i3 SMART Board 660i3 interactive whiteboard system (includes a SMART Board 660 interactive

whiteboard, integrated with a UF55 projector)

SB680i3 SMART Board 680i3 interactive whiteboard system (includes a SMART Board 680 interactive

whiteboard, integrated with a UF55 projector)

SBD680i3 SMART Board SBD680i3 interactive whiteboard system (includes a dual-touch SMART Board

680 interactive whiteboard, integrated with a UF55 projector)

SB660i2 SMART Board 660i2 interactive whiteboard system (includes a SMART Board 660 interactive

whiteboard, integrated with a Unifi™ 45 projector)

SB680i2 SMART Board 680i2 interactive whiteboard system (includes a SMART Board 680 interactive

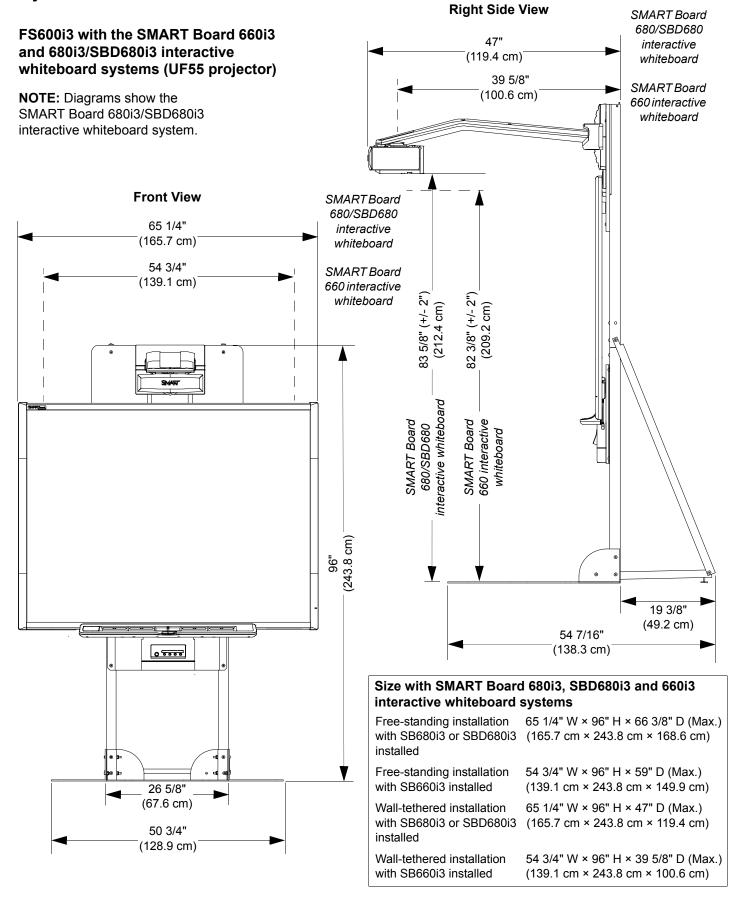
whiteboard, integrated with a Unifi 45 projector)

SBA USB audio system for SMART Board 600 series interactive whiteboards

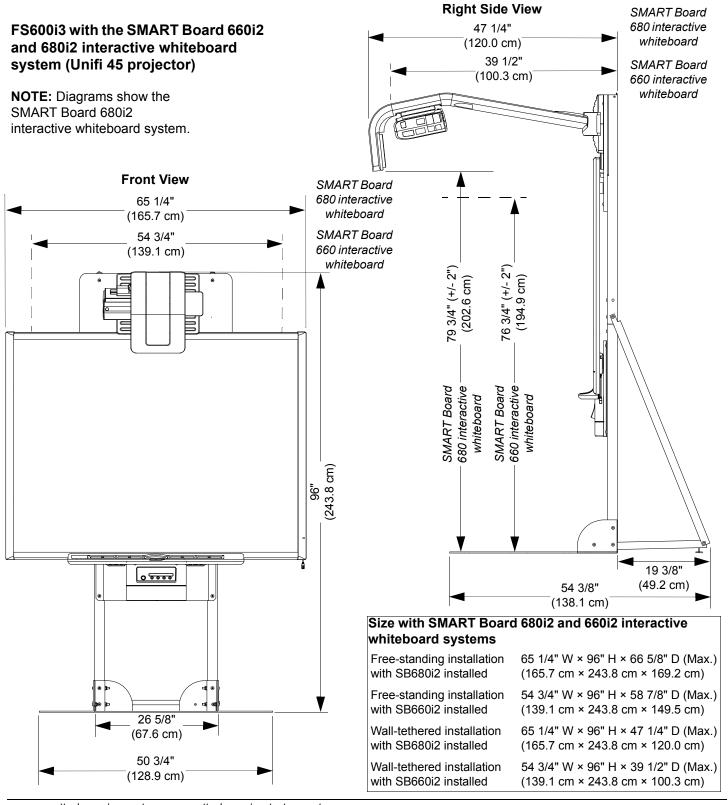
RPEN Replacement set of four pen tray pens (black, red, green and blue)

RPEN-ER Replacement set of four pen tray pens (black, red, green and blue) and a rectangular eraser

Physical Dimensions



Specifications - Model FS600i3



www.smarttech.com/support www.smarttech.com/contactsupport Support +1.403.228-5940 or Toll Free 1.866.518.6791 (U.S./Canada)

