

# Service Parts Diagrams

For Model: UX60-SB600

## **Service Parts Diagrams Revision History**

### Revision 1 - May, 2011

New document

## Revision 2 - July, 2011

- Add FRU-UX60-PJR, 20-01551-20 and 52-00768-20
- Adjust lamp to a 1000 hour/one year warranty

#### **Standard Warranty Terms**

The projector and extended control panel (ECP) have a three-year limited equipment warranty. The UX60 projector lamp has a 1000 hour/one year warranty. Your interactive whiteboard has a two-year limited equipment warranty or a five-year limited equipment warranty upon registration.

First Customer Ship: December, 2010



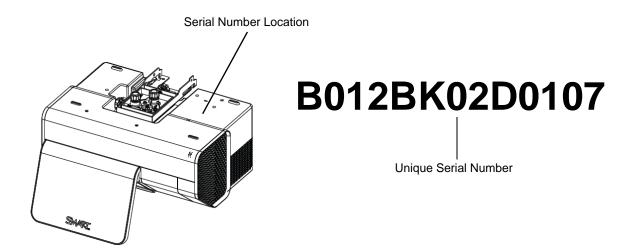


© 2011 SMART Technologies ULC. All rights reserved. SMART Board, smarttech and the SMART logo are trademarks or registered trademarks of SMART Technologies ULC in the U.S. and/or other countries. All other third-party product and company names are for identification purposes only and may be trademarks of their respective owners. Contents are subject to change without notice. 07/2011.

Identifying Your Product Using the Serial Number	1
Ordering Parts	1
UX60 Parts	2
Assembly, SB600-ix Extended Control Panel (Part No. 20-01437-20)	4

## Identifying Your Product Using the Serial Number

To make sure that you have the correct service parts diagrams, you must verify the serial number of your UX60 Projector. When mounted, the serial number will be visible on the top of the projector. An example of the serial number format is shown below.



## **Ordering Parts**

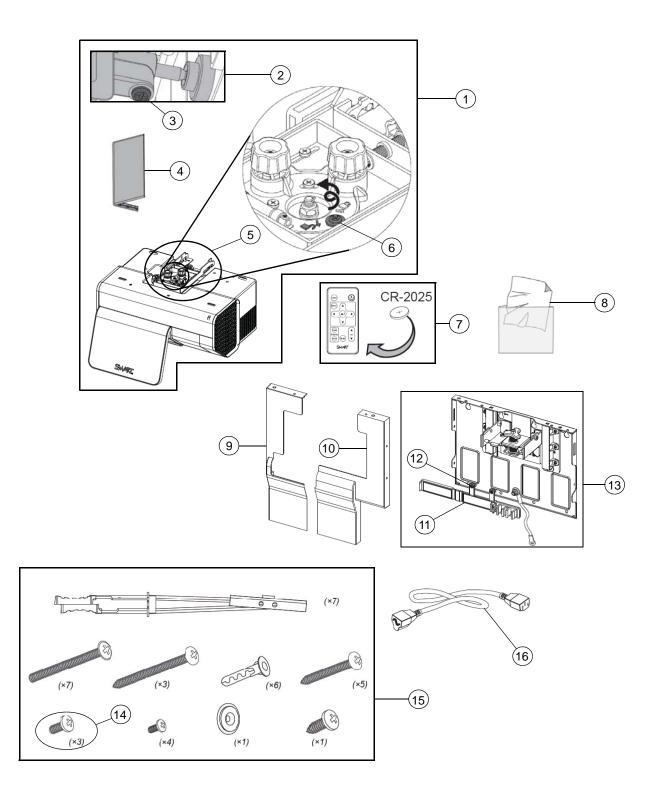
#### Customers

To order any of the parts in these service parts diagrams, contact your local reseller. To find a reseller near you, visit www.smarttech.com/where.

#### **Dealers and Distributors**

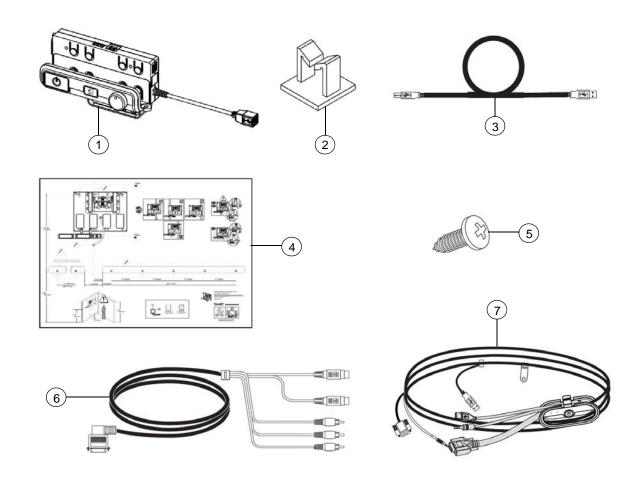
For specific technical and pricing enquiries in regards to these diagrams please contact our service parts department. Pricing is also available on-line via the SOURCE website (source.smarttech.com).

E-mail: serviceparts@smarttech.com Phone: 1.888.42.SMART International: +1.403.245.0333



ltem	Part No.	Qty	Description
1	FRU-UX60-PJR	1	FRU, UX60 projector only <b>NOTE:</b> Includes projector and items 2, 3, 4, 5, 6.
2	51-00803-20	1	Assembly, dampener, vibration, UX60 <b>NOTE:</b> Includes item 3. Comes attached to the UX60 projector.
3	30-01172-20	1	Screw, M4 x 12 mm, Phillips, washer head, black
4	52-00650-20	1	Cover, cable, input/output panel, UX60 <b>NOTE:</b> Comes attached to the UX60 projector.
6	30-01289-20	1	Screw, M5 × 8 mm, Phillips, washer head
7	03-00131-20	1	Remote control <b>NOTE: Battery not included with replacement remotes.</b>
8	01-00273-20	1	Cloth, cleaning, UX60
9	52-00649-20	1	Cover, left, wall mount, UX60
10	52-00648-20	1	Cover, right, wall mount, UX60
11	52-00651-20	1	Clip, wire management, wall plate, UX60
12	30-01279-20	2	Screw, M4 × 8 mm, Phillips, pan head
14	30-01280-20	3	Screw, M6 × 8 mm, Phillips, pan head <b>NOTE:</b> For attaching the projector to the wall plate assembly.
15	20-01171-20	1	Assembly, mounting hardware kit, UX60
16	93-00630-20	1	Cable, power, North America, 14' 9" (4.5 m)
16	93-00632-20	1	Cable, power, United Kingdom, 14' 9" (4.5 m)
16	93-00631-20	1	Cable, power, Europe, 14' 9" (4.5 m)
16	93-00629-20	1	Cable, power, Australia, 14' 9" (4.5 m)
16	93-00634-20	1	Cable, power, Japan, 14' 9" (4.5 m)
16	93-00633-20	1	Cable, power, China, 14' 9" (4.5 m)
16	93-00670-20	1	Cable, power, Korea, 14' 9" (4.5 m)
Not shown	FRU-BRK-UX60	1	FRU, bracket replacement kit, UX60 <b>NOTE:</b> Includes items 5, 11, 12, and 13.
Not shown	30-00946-20	4	Screw, M4 × 6 mm, Phillips, pan head <b>NOTE:</b> For attaching item 5 to the projector.
Not shown	52-00768-20	1	Door, lamp cover, UX60 <b>NOTE:</b> Comes attached to the UX60 projector.
Not shown	20-01175-20	1	Replacement Lamp for UX60 Projector
Not shown	20-01551-20	1	Board leveling kit <b>NOTE:</b> This kit minimizes distortion in your SMART Board 600 series interactive whiteboard system's projected image. This distortion results from a slight curve in your interactive whiteboard.

## Assembly, SB600-ix Extended Control Panel (Part No. 20-01437-20)



ltem	Part No.	Qty	Description
1	20-01169-20	1	Assembly, extended connection panel (ECP)
2	30-01281-20	2	Clip, saddle "U", wire management
3	93-00143-20	1	Cable, USB, A-B, 6' (1.8 m)
4	99-00986-21	1	Template, mounting, UX60
5	30-01199-20	3	Screw, No. 8 × 1/2", Phillips, pan head <b>NOTE:</b> For attaching the ECP to the SMART Board.
6	93-00710-20	1	Cable, extended connection panel (ECP), 8'2" (2.4 m)
7	93-00727-20	1	Cable, notebook harness, 12'6" (3.8 m)