

## Service Parts Diagrams

# For Model: SB885ixe-SMP revision 1

Applies only to models with serial numbers within the the following ranges:

SBE885-R2/H2/M2-0000001 to SBE885-R2/H2/M2-9999999

#### **Service Parts Diagrams Revision History**

#### Revision 1 - October, 2011

New document

#### Revision 2 - October, 2012

- Change SBX885ixe-MP to SB885ixe-SMP
- Add SMP-UpK and SBX800 CAT5-XT

#### Revision 3 - October, 2013

Change SMP-UpK to GW-MPPE

#### **Standard Warranty Terms**

The projector and Appliance Control Panel (ACP) have a three-year limited equipment warranty. The appliance has a two-year limited equipment warranty. The UX60 projector lamp has a 1000 hour/one-year warranty. Your interactive whiteboard has a two-year limited equipment warranty or a five-year limited equipment warranty upon registration.

First Customer Ship: October, 2011



Calgary, AB T2L 1Y1 CANADA

Support +1.403.228.5940 or Toll Free 1.866.518.6791 (Canada/U.S.) Support Fax +1.403.806.1256

www.smarttech.com/contactserviceparts www.smarttech.com

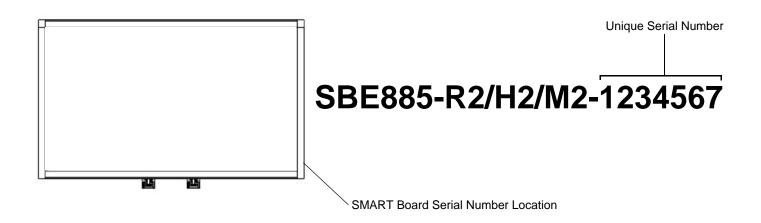


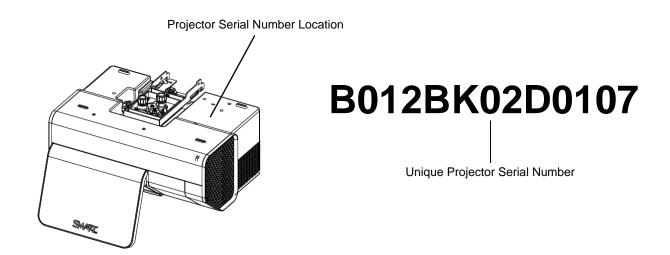
## **Service Parts Diagrams for the SB885ixe-SMP**

Identifying Your Product Using the Serial Number	1
Ordering Parts	
UX60 Parts	
SBX885 with Appliance	
Rear View SBX885 with Appliance	
Optional Composite Video Panel for SBX800 (Part No. SBX8-RCA)	

#### **Identifying Your Product Using the Serial Number**

To make sure that you have the correct service parts diagrams, you must verify the serial number of your SMART Board 800 series interactive whiteboard with Appliance. The SMART Board serial number will be located on the side of the right hand bezel. When mounted, the projector serial number will be visible on the top of the projector. An example of the serial number format is shown below.





#### **Ordering Parts**

#### **Customers**

To order any of the parts in these service parts diagrams, contact your local reseller. To find a reseller near you, visit www.smarttech.com/where.

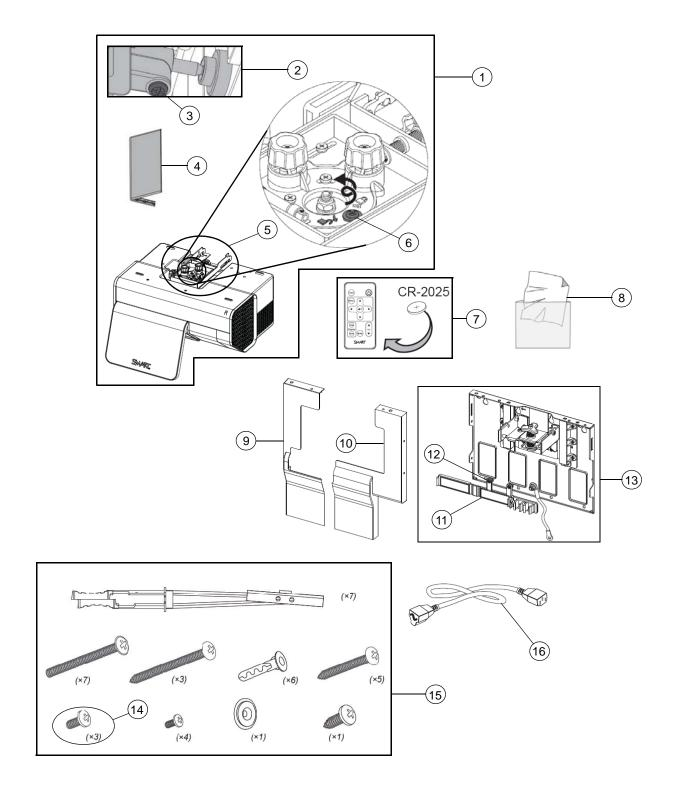
#### **Dealers and Distributors**

For specific technical and pricing enquiries in regards to these diagrams please contact our service parts department. Pricing is also available on-line via the SOURCE website (source.smarttech.com).

Web Form: www.smarttech.com/contactserviceparts

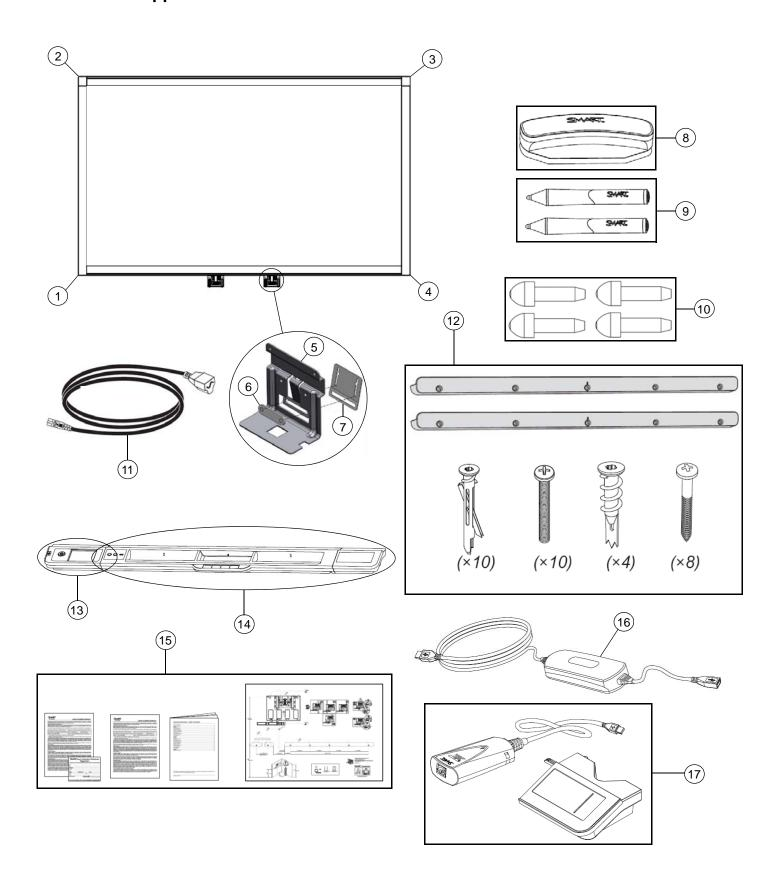
Phone: 1.888.42.SMART International: +1.403.245.0333

#### **UX60 Parts**



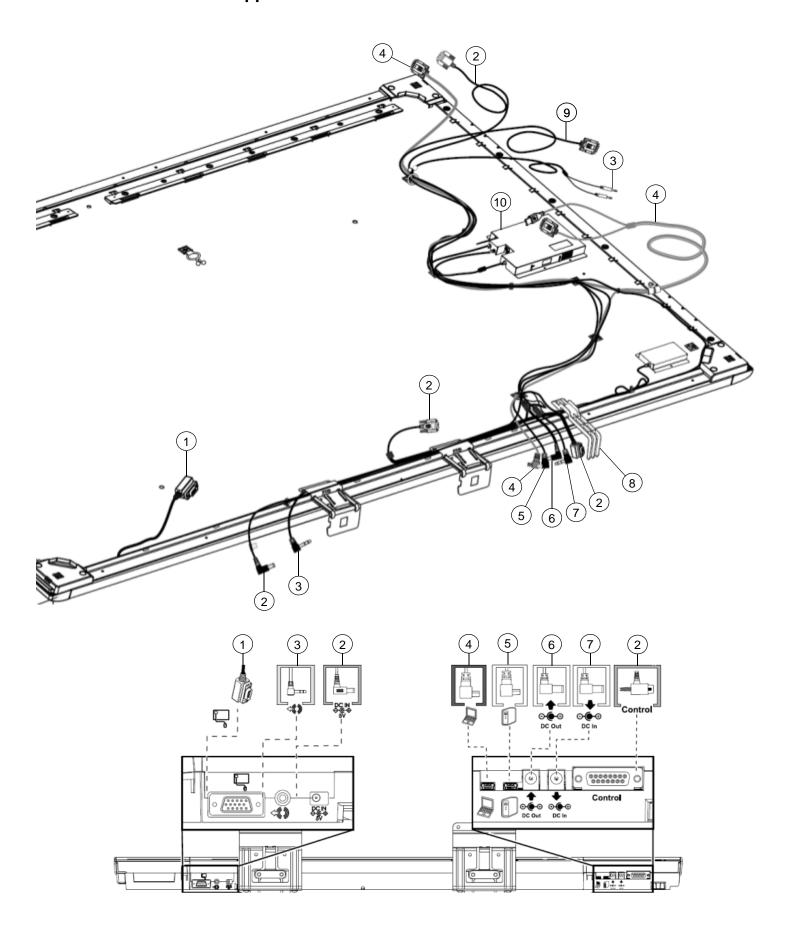
Item	Part No.	Qty	Description
1	FRU-UX60-PJR	1	FRU, UX60 projector only
2	51-00803-20	1	Assembly, dampener, vibration, UX60  NOTE: Includes item 3. Comes attached to the UX60 projector.
3	30-01172-20	1	Screw, M4 x 12 mm, Phillips, washer head, black
4	52-00650-20	1	Cover, cable, input/output panel, UX60  NOTE: Comes attached to the UX60 projector.
6	30-01289-20	1	Screw, M5 x 8 mm, Phillips, washer head
7	03-00131-20	1	Remote control NOTE: Battery not included with replacement remotes.
8	01-00273-20	1	Cloth, cleaning, UX60
9	52-00649-20	1	Cover, left, wall mount, UX60
10	52-00648-20	1	Cover, right, wall mount, UX60
11	52-00651-20	1	Clip, wire management, wall plate, UX60
12	30-01279-20	2	Screw, M4 × 8 mm, Phillips, pan head
14	30-01280-20	3	Screw, M6 × 8 mm, Phillips, pan head <b>NOTE:</b> For attaching the projector to the wall plate assembly.
15	20-01171-21	1	Assembly, mounting hardware kit, UX60
16	93-00630-20	1	Cable, power, North America, 14' 9" (4.5 m)
16	93-00632-20	1	Cable, power, United Kingdom, 14' 9" (4.5 m)
16	93-00631-20	1	Cable, power, Europe, 14' 9" (4.5 m)
16	93-00629-20	1	Cable, power, Australia, 14' 9" (4.5 m)
16	93-00634-20	1	Cable, power, Japan, 14' 9" (4.5 m)
16	93-00633-20	1	Cable, power, China, 14' 9" (4.5 m)
16	93-00670-20	1	Cable, power, Korea, 14' 9" (4.5 m)
Not shown	FRU-BRK-UX60	1	FRU, bracket replacement kit, UX60  NOTE: Includes items 5 and 13.
Not shown	30-00946-20	4	Screw, M4 × 6 mm, Phillips, pan head <b>NOTE:</b> For attaching item 5 to the projector.
Not shown	52-00768-20	1	Door, lamp cover, UX60  NOTE: Comes attached to the UX60 projector.
Not shown	20-01175-20	1	Replacement Lamp for UX60 Projector

## **SBX885** with Appliance



Item	Part No.	Qty	Description
1	FRU-CAM-SBX8-0	1	FRU, camera, SBX8, position 0
2	FRU-CAM-SBX8-1	1	FRU, camera, SBX8, position 1
3	FRU-CAM-SBX8-2	1	FRU, camera, SBX8, position 2
4	FRU-CAM-SBX8-3	1	FRU, camera, SBX8, position 3
5	51-00817-20	2	Bracket, mounting, pen tray
6	51-00946-20	2	Bracket, locking, pen tray
7	51-00945-20	2	Bracket, extension, pen tray
8	RERASER-SBX8	1	Replacement Eraser for SMART Board X800 Series
9	RPEN-SBX8-MP	1	Replacement Pens for SMART Board X800 Series for Business - Set of Two
10	FRU-NIB-SBX8	1	Replacement Nibs for SBX8 Pen - Set of Four
11	93-00751-20	1	Cable, power, North America, 14'9" (4.5 m)
11	93-00752-20	1	Cable, power, United Kingdom, 14'9" (4.5 m)
11	93-00753-20	1	Cable, power, Europe, 14'9" (4.5 m)
11	93-00754-20	1	Cable, power, Australia, 14'9" (4.5 m)
11	93-00755-20	1	Cable, power, Japan, 14'9" (4.5 m)
11	93-00756-20	1	Cable, power, China, 14'9" (4.5 m)
11	93-00757-20	1	Cable, power, Korea, 14'9" (4.5 m)
11	93-00842-20	1	Cable, power, Brazil, 14'9" (4.5 m)
11	93-00843-20	1	Cable, power, India, 14'9" (4.5 m)
12	FRU-SBX8WM	2	FRU, SBX8, wall mounting kit
13	FRU-MODULE - ACP-SBX8	1	FRU, appliance control panel pen tray module, SBX8  NOTE: FRU-PT14 is not included.
14	FRU-PT14	1	FRU, pen tray, PT14  NOTE: FRU-MODULE-ACP-SBX8 is not included.
15	20-01522-20	1	Assembly, documentation kit, appliance, ix
16	GW-MPPE	1	SMART GoWire auto-launch cable with Meeting Pro Personal Edition
17	SBX800 CAT5-XT	1	Cat 5 to USB Extender for SMART Board X800 Series Interactive Whiteboard
Not shown	52-00683-20	2	Bracket, backboard hanger  NOTE: Comes attached to the back of the SMART Board.
Not shown	52-00669-21	2	Cover, back, camera, position 0 and 2
Not shown	52-00668-21	2	Cover, back, camera, position 1 and 3
Not shown	93-00744-20	2	Cable, sides, SBX8  NOTE: One cable connects camera 0 to camera 1 and the second cable connects camera 2 to camera 3.
Not shown	93-00746-20	1	Cable, top, SBX885 NOTE: Connects camera 1 to camera 2.
Not shown	93-00749-20	1	Cable, master, SBX885 NOTE: Connects camera 3 to the pen tray.
Not shown	FRU-PKG-SBX885	1	FRU, packaging, SBX885 SMART Board Interactive Whiteboard

## Rear View SBX885 with Appliance



Item	Part No.	Qty	Description
1	93-00749-20	1	Cable, master, SBX885 NOTE: Connects camera 3 to the pen tray.
2	93-00802-23	1	Cable, harness, control/power, appliance control panel (ACP), 13'10" (4.2 m)  NOTE:  - Connects control on the appliance pen tray module to the projector.  - Connects external room control system to the projector.  - Connects power input on the pen tray to the appliance pen tray module.
3	93-00856-20	1	Cable, audio, right angle 3.5 mm male to dual 3.5 mm male, 13'6" (4.1 m)  NOTE: Connects audio output on the pen tray to the projector.
4	93-00825-20	1	Cable, harness, laptop, appliance control panel (ACP), 26'3" (8.0 m)  NOTE:  - Connects USB on the appliance pen tray module to the laptop.  - Connects video output on the laptop to the projector.
5	93-00826-20	1	Cable, right angle USB Mini-B to USB A, 6'3" (1.9 m)  NOTE: Connects USB on the appliance pen tray module to the appliance.
6	93-00805-21	1	Cable, power, appliance, 4'7" (1.4 m) <b>NOTE:</b> Connects power output on the appliance pen tray module to the power input of the appliance.
7	60-00062-20	1	Power supply, 19V DC, 4.2A, universal switching  NOTE: Connects to the power input on the appliance pen tray module.
8	52-00731-20	1	Bracket, support, appliance control panel (ACP)
9	93-00827-21	1	Cable, video, HD15 male to HD15 male, 8' (2.45 m) <b>NOTE:</b> Connects video output on the appliance to the projector.
10	FRU-APPLIANCE- SBX8	1	FRU, appliance, SBX8

## Optional Composite Video Panel for SBX800 (Part No. SBX8-RCA)

