

Service Parts Diagrams

For Model: SB885ixe-SMP revision 2

Applies only to models with serial numbers within the the following ranges:

SBE885-R2/H2/M2-A000001 to SBE885-R2/H2/M2-A999999

Service Parts Diagrams Revision History

Revision 1 - November, 2012

New document

Revision 2 - October, 2013

• Change SMP-UpK to GW-MPPE

Standard Warranty Terms

The projector and Appliance Control Panel (ACP) have a three-year limited equipment warranty. The appliance has a twoyear limited equipment warranty. The UX60 projector lamp has a 1000 hour/one-year warranty. Your interactive whiteboard has a two-year limited equipment warranty or a five-year limited equipment warranty upon registration.

First Customer Ship: October, 2012



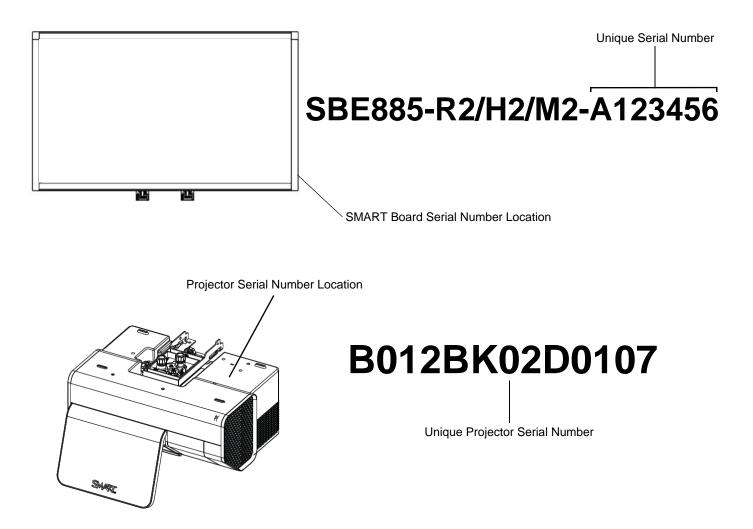


© 2013 SMART Technologies ULC. All rights reserved. SMART Board, smarttech and the SMART logo are trademarks or registered trademarks of SMART Technologies ULC in the U.S. and/or other countries. All other third-party product and company names are for identification purposes only and may be trademarks of their respective owners. Contents are subject to change without notice. 10/2013.

Identifying Your Product Using the Serial Number	1
Ordering Parts	1
UX60 Parts	
SBX885 with Appliance	4
Rear View SBX885 with Appliance	
Optional Composite Video Panel for SBX800 (Part No. SBX8-RCA)	

Identifying Your Product Using the Serial Number

To make sure that you have the correct service parts diagrams, you must verify the serial number of your SMART Board 800 series interactive whiteboard with Appliance. The SMART Board serial number will be located on the side of the right hand bezel. When mounted, the projector serial number will be visible on the top of the projector. An example of the serial number format is shown below.



Ordering Parts

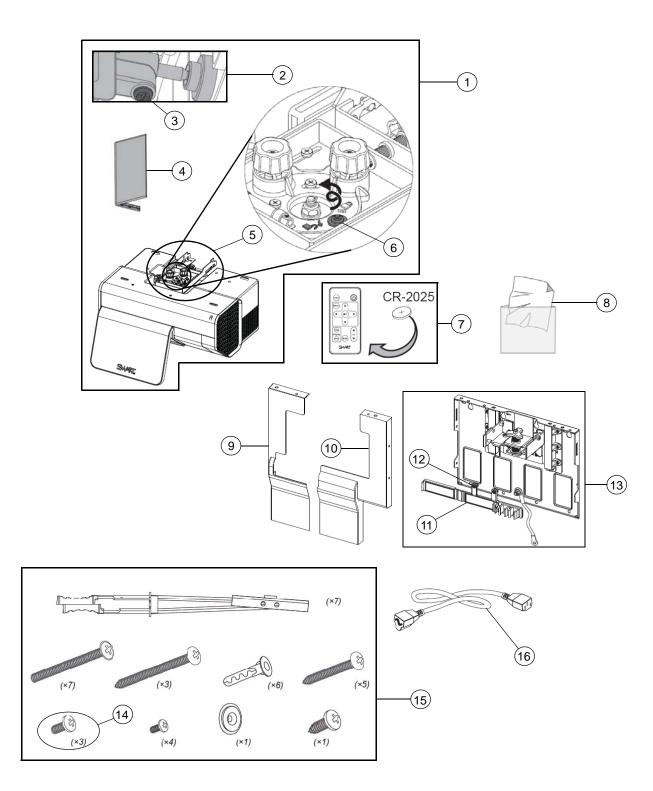
Customers

To order any of the parts in these service parts diagrams, contact your local reseller. To find a reseller near you, visit www.smarttech.com/where.

Dealers and Distributors

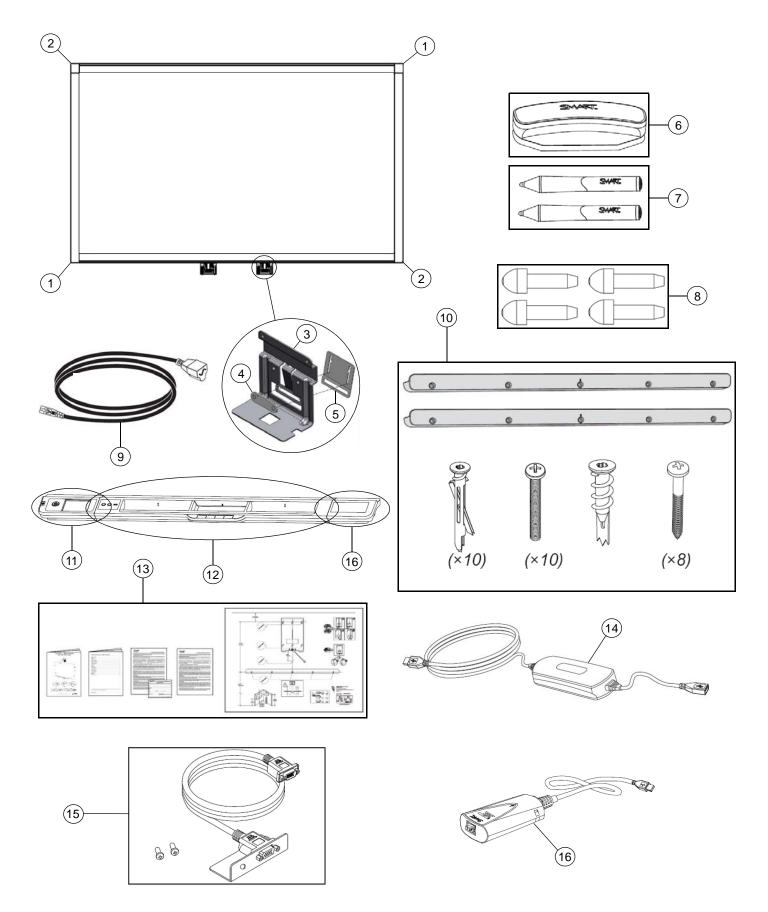
For specific technical and pricing enquiries in regards to these diagrams please contact our service parts department. Pricing is also available on-line via the SOURCE website (source.smarttech.com).

Web Form:www.smarttech.com/contactservicepartsPhone:1.888.42.SMARTInternational:+1.403.245.0333

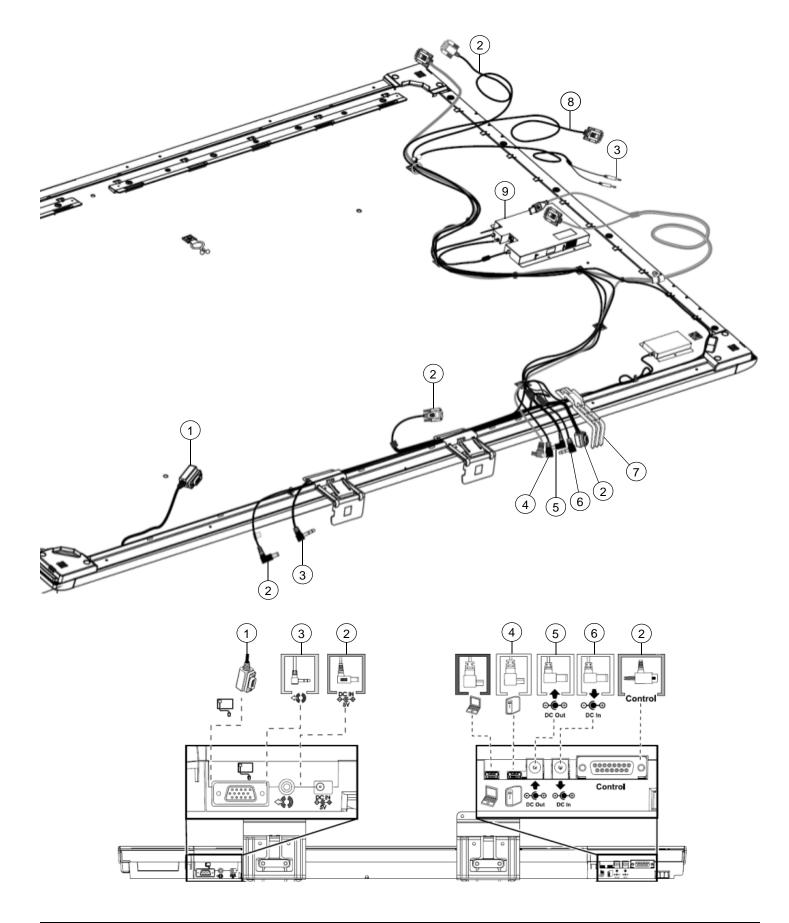


ltem	Part No.	Qty	Description
1	FRU-UX60-PJR	1	FRU, UX60 projector only
2	51-00803-20	1	Assembly, dampener, vibration, UX60 NOTE: Includes item 3. Comes attached to the UX60 projector.
3	30-01172-20	1	Screw, M4 x 12 mm, Phillips, washer head, black
4	52-00650-20	1	Cover, cable, input/output panel, UX60 NOTE: Comes attached to the UX60 projector.
6	30-01289-20	1	Screw, M5 x 8 mm, Phillips, washer head
7	03-00131-20	1	Remote control NOTE: Battery not included with replacement remotes.
8	01-00273-20	1	Cloth, cleaning, UX60
9	52-00649-20	1	Cover, left, wall mount, UX60
10	52-00648-20	1	Cover, right, wall mount, UX60
11	52-00651-20	1	Clip, wire management, wall plate, UX60
12	30-01279-20	2	Screw, M4 × 8 mm, Phillips, pan head
14	30-01280-20	3	Screw, M6 × 8 mm, Phillips, pan head NOTE: For attaching the projector to the wall plate assembly.
15	20-01171-21	1	Assembly, mounting hardware kit, UX60
16	93-00630-20	1	Cable, power, North America, 14' 9" (4.5 m)
16	93-00632-20	1	Cable, power, United Kingdom, 14' 9" (4.5 m)
16	93-00631-20	1	Cable, power, Europe, 14' 9" (4.5 m)
16	93-00629-20	1	Cable, power, Australia, 14' 9" (4.5 m)
16	93-00634-20	1	Cable, power, Japan, 14' 9" (4.5 m)
16	93-00633-20	1	Cable, power, China, 14' 9" (4.5 m)
16	93-00670-20	1	Cable, power, Korea, 14' 9" (4.5 m)
Not shown	FRU-BRK-UX60	1	FRU, bracket replacement kit, UX60 NOTE: Includes items 5 and 13.
Not shown	30-00946-20	4	Screw, M4 × 6 mm, Phillips, pan head NOTE: For attaching item 5 to the projector.
Not shown	52-00768-20	1	Door, lamp cover, UX60 NOTE: Comes attached to the UX60 projector.
Not shown	20-01175-20	1	Replacement Lamp for UX60 Projector

SBX885 with Appliance



ltem	Part No.	Qty	Description
1	FRU-CAM2-SBX885-A	2	FRU, camera A, revision 2, SBX885, position 0 and 2
2	FRU-CAM2-SBX885-B	2	FRU, camera B, revision 2, SBX885, position 1 and 3
3	51-00817-20	2	Bracket, mounting, pen tray
4	51-00946-20	2	Bracket, locking, pen tray
5	51-00945-20	2	Bracket, extension, pen tray
6	RERASER-SBX8	1	Replacement Eraser for SMART Board X800 Series
7	RPEN-SBX8-MP	1	Replacement Pens for SMART Board X800 Series for Business - Set of Two
8	FRU-NIB-SBX8	1	Replacement Nibs for SBX8 Pen - Set of Four
9	93-00751-20	1	Cable, power, North America, 14'9" (4.5 m)
9	93-00752-20	1	Cable, power, United Kingdom, 14'9" (4.5 m)
9	93-00753-20	1	Cable, power, Europe, 14'9" (4.5 m)
9	93-00754-20	1	Cable, power, Australia, 14'9" (4.5 m)
9	93-00755-20	1	Cable, power, Japan, 14'9" (4.5 m)
9	93-00756-20	1	Cable, power, China, 14'9" (4.5 m)
9	93-00757-20	1	Cable, power, Korea, 14'9" (4.5 m)
9	93-00842-20	1	Cable, power, Brazil, 14'9" (4.5 m)
9	93-00843-20	1	Cable, power, India, 14'9" (4.5 m)
10	FRU-SBX8WM	2	FRU, SBX8, wall mounting kit
11	FRU-MODULE -ACP- SBX8	1	FRU, appliance control panel pen tray module, SBX8 NOTE: FRU-PT14-2 is not included.
12	FRU-PT14-2	1	FRU, pen tray, PT14, revision 2 NOTE: FRU-MODULE-ACP-SBX8 and SBX800 CAT5-XT are not included.
13	1018074	1	Assembly, documentation kit, appliance, ix NOTE: Includes mounting template and installation guide.
14	GW-MPPE	1	SMART GoWire auto-launch cable with Meeting Pro Personal Edition
15	20-01496-20	1	Assembly, video connector kit for SBX8 series
16	SBX800 CAT5-XT	1	Cat 5 to USB Extender for SMART Board X800 Series Interactive Whiteboard NOTE: Includes pen tray and computer modules.
Not shown	52-00683-20	2	Bracket, backboard hanger NOTE: Comes attached to the back of the SMART Board.
Not shown	52-00669-21	2	Cover, back, camera, position 0 and 2
Not shown	52-00668-21	2	Cover, back, camera, position 1 and 3
Not shown	1013719	1	Cable, harness, pen tray to cameras, SBX885 NOTE: Connects camera 0, 1, 2, and 3 to the pen tray.
Not shown	FRU-PKG-SBX885	1	FRU, packaging, SBX885 SMART Board Interactive Whiteboard



ltem	Part No.	Qty	Description
1	1013719	1	Cable, harness, pen tray to cameras, SBX885 NOTE: Connects camera 0, 1, 2, and 3 to the pen tray.
2	93-00802-23	1	Cable, harness, control/power, appliance control panel (ACP), 13'10" (4.2 m) NOTE: - Connects control on the appliance pen tray module to the projector. - Connects external room control system to the projector. - Connects power input on the pen tray to the appliance pen tray module.
3	93-00856-20	1	Cable, audio, right angle 3.5 mm male to dual 3.5 mm male, 13'6" (4.1 m) NOTE: Connects audio output on the pen tray to the projector.
4	93-00826-20	1	Cable, right angle USB Mini-B to USB A, 6'3" (1.9 m) NOTE: Connects USB on the appliance pen tray module to the appliance.
5	93-00805-21	1	Cable, power, appliance, 4'7" (1.4 m) NOTE: Connects power output on the appliance pen tray module to the power input of the appliance.
6	60-00062-20	1	Power supply, 19V DC, 4.2A, universal switching NOTE: Connects to the power input on the appliance pen tray module.
7	52-00731-20	1	Bracket, support, appliance control panel (ACP)
8	93-00827-21	1	Cable, video, HD15 male to HD15 male, 8' (2.45 m) NOTE: Connects video output on the appliance to the projector.
9	FRU-APPLIANCE- SBX8	1	FRU, appliance, SBX8

Optional Composite Video Panel for SBX800 (Part No. SBX8-RCA)

