

# Service Parts Diagrams

For Model: UX80-SB885

## **Service Parts Diagrams Revision History**

#### Revision 1 - April, 2013

New document

### Revision 2 - November, 2013

Change 20-01623-20 to 1013576

#### **Standard Warranty Terms**

The projector and ECP have a three-year limited equipment warranty. The UX80 projector lamp has a 1000 hour/one year warranty.

First Customer Ship: May, 2013



3636 Research Road NW Calgary, AB T2L 1Y1 CANADA

Support +1.403.228.5940 or Toll Free 1.866.518.6791 (Canada/U.S.)

Support Fax +1.403.806.1256

www.smarttech.com/contactserviceparts www.smarttech.com

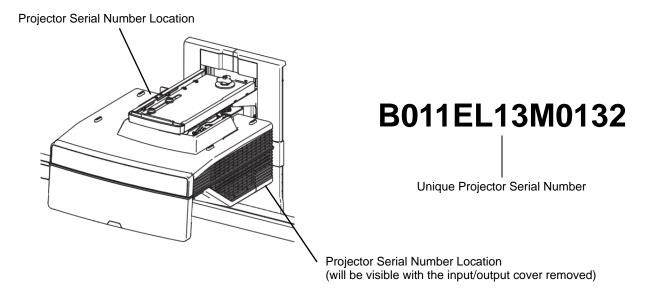


# **Service Parts Diagrams for the UX80-SB885**

Identifying Your Product Using the Serial Number	1
Ordering Parts	1
UX80 Parts	
Optional Mounting Hardware Kit Assembly (Part No. 1013576)	4
Assembly, SB885ix2 Cables and Hardware for SB885 Retrofit Kit (Part No. 1020131)	

## **Identifying Your Product Using the Serial Number**

To make sure that you have the correct service parts diagrams, you must verify the serial number of your UX80 Projector. When mounted, the projector serial number will be visible on the top of the projector or it is also located behind the input/output panel cover. An example of the serial number format is shown below.



## **Ordering Parts**

#### **Customers**

To order any of the parts in these service parts diagrams, contact your local reseller. To find a reseller near you, visit www.smarttech.com/where.

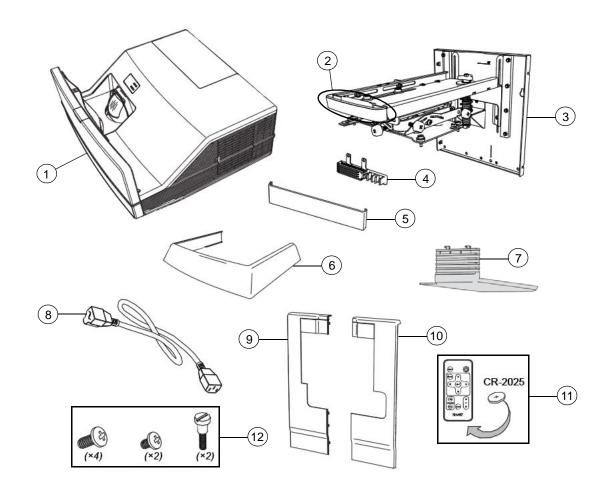
#### **Dealers and Distributors**

For specific technical and pricing enquiries in regards to these diagrams please contact our service parts department. Pricing is also available on-line via the SOURCE website (source.smarttech.com).

Web Form: www.smarttech.com/contactserviceparts

Phone: 1.888.42.SMART International: +1.403.245.0333

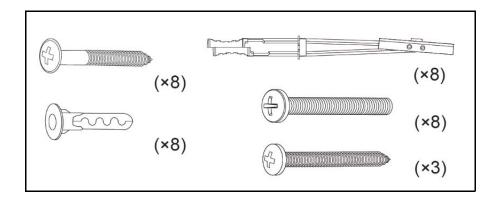
# **UX80 Parts**



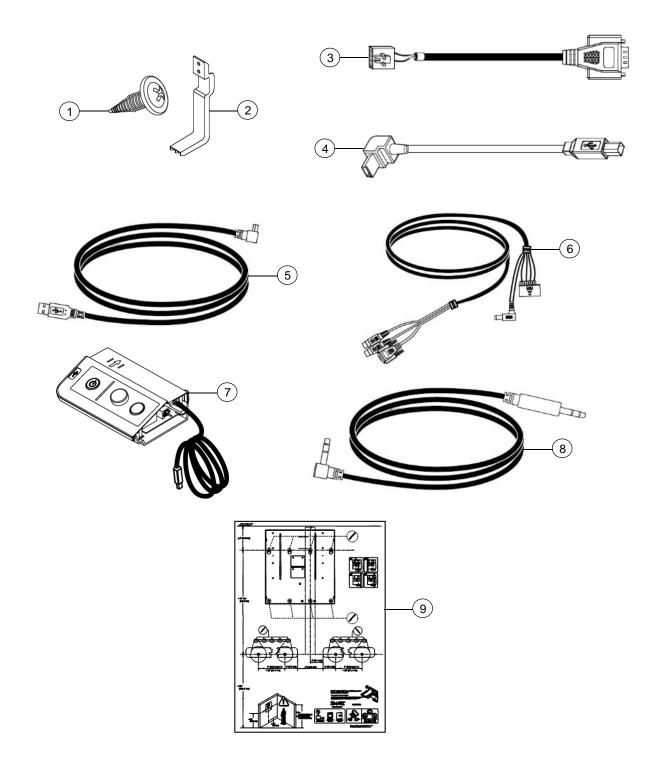
Item	Part No.	Qty	Description
1	FRU-UX80-PJR	1	FRU, UX80 projector only
2	1017516	1	Cap, cosmetic, boom
3	1016782	1	Assembly, adjustment module, WXGA  NOTE: Includes adjustment module and item 2.
4	52-00651-20	1	Clip, wire management, wall plate
5	1017166	1	Cover, cable
6	1017682	1	Cover, adjustment module
7	1020038	1	Cover, input/output panel, projector  NOTE: Comes attached to the projector.
8	93-00630-20	1	Cable, power, North America, 14' 9" (4.5 m)
8	93-00632-20	1	Cable, power, United Kingdom, 14' 9" (4.5 m)
8	93-00631-20	1	Cable, power, Europe, 14' 9" (4.5 m)
8	93-00629-20	1	Cable, power, Australia, 14' 9" (4.5 m)
8	93-00634-20	1	Cable, power, Japan, 14' 9" (4.5 m)
8	93-00633-20	1	Cable, power, China, 14' 9" (4.5 m)
8	93-00670-20	1	Cable, power, Korea, 14' 9" (4.5 m)

9	1017164	1	Cover, wall plate, left
10	1017163	1	Cover, wall plate, right
11	03-00131-20	1	Remote control NOTE: CR-2025 battery not included with replacement remotes.
12	1018395	1	Assembly, hardware kit
Not shown	1019270	1	Door, lamp cover, projector, UX80  NOTE: Comes attached to the projector.
Not shown	1018740	1	Replacement Lamp for UX80 Projector

# Optional Mounting Hardware Kit Assembly (Part No. 1013576)



# Assembly, SB885ix2 Cables and Hardware for SB885 Retrofit Kit (Part No. 1020131)



Item	Part No.	Qty	Description
1	30-00934	2	Screw, No. 8 x 9/16", trim, Phillips, wafer head
2	52-00731-20	1	Bracket, support, master control panel (MCP)
3	SBX8-CTRL	1	SBX8 Series Control Cable
4	1016373	1	Cable, right angle USB Mini-B to USB B, 6" (15 cm)

5	93-00807-20	1	Cable, right angle USB Mini-B to USB A, 16'5" (5.0 m)
6	93-00815-21	1	Cable, harness, master control panel (MCP), 9'6" (2.9 m)
7	FRU-MODULE-ECP- SBX8	1	FRU, extended control panel pen tray module, SBX8
8	1019686	1	Cable, audio, right angle 3.5 mm male to 3.5 mm male, 13'5" (4.1 m)
9	1018346	1	Template, mounting, UX80