

Service Parts Diagrams

For Model: UF70-SB800 UF70w-SB800

Service Parts Diagrams Revision History

Revision 1 - August, 2013

New document

Revision 2 - November, 2013

• Change 20-01623-20 to 1013576

Revision 3 - October, 2014

· Change projector and ECP warranty from two years to three years

Standard Warranty Terms

The projector and extended control panel (ECP) have a three-year limited equipment warranty. The UF70/UF70w projector lamp has a 1000-hour/one-year warranty.

First Customer Ship: September, 2013



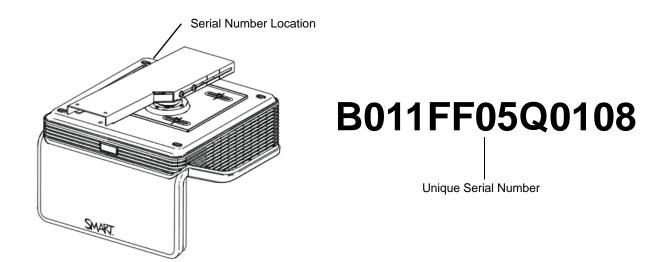


© 2014 SMART Technologies ULC. All rights reserved. SMART Board, smarttech and the SMART logo are trademarks or registered trademarks of SMART Technologies ULC in the U.S. and/or other countries. All other third-party product and company names are for identification purposes only and may be trademarks of their respective owners. Contents are subject to change without notice. 10/2014.

Identifying Your Product Using the Serial Number	1
Ordering Parts	1
UF70/UF70w Parts	2
Optional Projector Mounting Hardware Kit Assembly (Part No. 1013576)	4
Assembly, SB800 Extended Control Panel for UF70 and UF70w (Part No. 1020926)	

Identifying Your Product Using the Serial Number

To make sure that you have the correct service parts diagrams, you must verify the serial number of your UF70/UF70w Projector. The serial number is located on the back of the projector. An example of the serial number format is shown below.



Ordering Parts

Customers

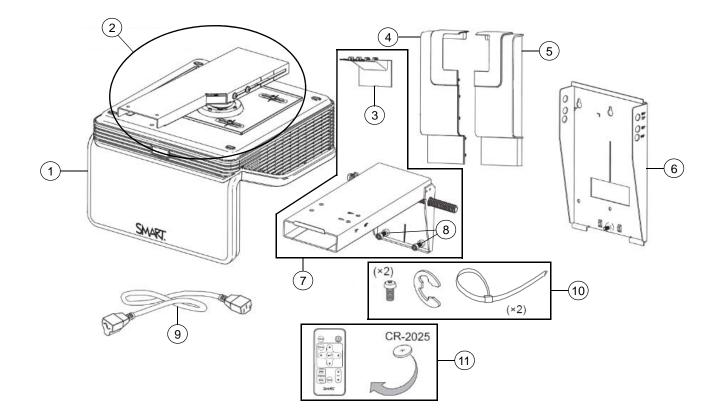
To order any of the parts in these service parts diagrams, contact your local reseller. To find a reseller near you, visit www.smarttech.com/where.

Dealers and Distributors

For specific technical and pricing enquiries in regards to these diagrams please contact our service parts department. Pricing is also available on-line via the SOURCE website (source.smarttech.com).

Web Form:www.smarttech.com/contactservicepartsPhone:1.888.42.SMARTInternational:+1.403.245.0333

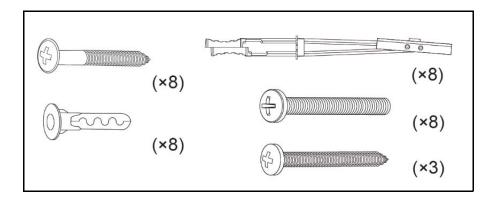
UF70/UF70w Parts

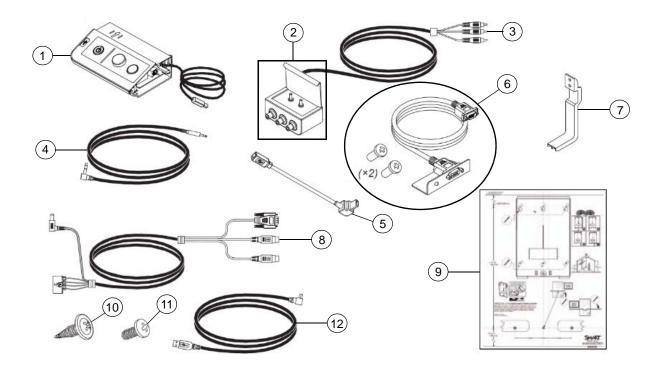


ltem	Part No.	Qty	Description
1	FRU-UF70-PJR	1	FRU, UF70 projector only NOTE: Includes projector and item 2.
1	FRU-UF70w-PJR	1	FRU, UF70w projector only NOTE: Includes projector and item 2.
2	1019482	1	Assembly, projector boom, front, UF70/UF70w NOTE: Comes attached to the UF70/UF70w projector.
3	1016967	1	Cover, wire, UF70/UF70w
4	1019759	1	Cover, wall mount, left, UF70/UF70w
5	1019760	1	Cover, wall mount, right, UF70/UF70w
6	1019762	1	Plate, wall, UF70/UF70w
7	1019471	1	Assembly, projector boom, rear, UF70/UF70w, with cable cover NOTE: Includes items 3, 7 and 8.
8	30-01401-20	2	Screw, M6 x 35 mm, hex socket, cap head
9	93-00630-20	1	Cable, power, North America, 14' 9" (4.5 m)
9	93-00632-20	1	Cable, power, United Kingdom, 14' 9" (4.5 m)
9	93-00631-20	1	Cable, power, Europe, 14' 9" (4.5 m)
9	93-00629-20	1	Cable, power, Australia, 14' 9" (4.5 m)
9	93-00634-20	1	Cable, power, Japan, 14' 9" (4.5 m)
9	93-00633-20	1	Cable, power, China, 14' 9" (4.5 m)
9	93-00670-20	1	Cable, power, Korea, 14' 9" (4.5 m)
9	1018969	1	Cable, power, Singapore, 14' 9" (4.5 m)

Service Parts Diagrams for the UF70-SB800 and UF70w-SB800

9	1018970	1	Cable, power, India, 14' 9" (4.5 m)
9	1018971	1	Cable, power, Saudi Arabia, 14' 9" (4.5 m)
9	1018972	1	Cable, power, Brazil, 14' 9" (4.5 m)
10	1019761	1	Assembly, hardware kit, UF70/UF70w
11	03-00131-20	1	Remote control NOTE: Battery not included with replacement remotes.
Not shown	1020766	1	Door, lamp cover, UF70/UF70w NOTE: Comes attached to the UF70/UF70w projector.
Not shown	1020991	1	Replacement Lamp for UF70 and UF70w Projectors
Not shown	1021005	1	Assembly, hardware kit, front boom, UF70/UF70w NOTE: Used to attach item 2 to the projector.





ltem	Part No.	Qty	Description
1	FRU-MODULE- ECP-SBX8	1	FRU, extended control panel pen tray module, SBX8
2	20-01355-20	1	Assembly, master control panel (MCP), RCA connector pod NOTE: To ensure compatibility this should be ordered with item 3.
3	93-00817-20	1	Cable, triple RCA to triple RCA, 12'2" (3.7 m) NOTE: To ensure compatibility this should be ordered with item 2.
4	1019686	1	Cable, audio, right angle 3.5 mm male to 3.5 mm male, 13'5" (4.1 m)
5	1016373	1	Cable, right angle USB Mini-B to USB B, 6" (15 cm)
6	20-01496-20	1	Assembly, video connector kit for SBX8 series
7	52-00731-20	1	Bracket, support, master control panel (MCP)
8	93-00815-21	1	Cable, harness, master control panel (MCP), 9' 6" (2.9 m)
9	1019857	1	Template, mounting, UF70/UF70w
10	30-00934	2	Screw, No. 8 × 5/16", trim, Phillips, wafer head
11	30-01343-20	2	Screw, No. 4 × 3/8", Phillips, pan head, for plastics
12	93-00807-20	1	Cable, right angle USB Mini-B to USB A, 16' 5" (5.0 m)