

# Service Parts Diagrams

For Model: U100-SBM600 U100w-SBM600

### **Service Parts Diagrams Revision History**

#### Revision 1 - May, 2015

New document

#### Revision 2 - October 5, 2015

• Add 1027020, 1027022, 1027019, 1027057, 1027021, 1027009, 1027086 and 1027015

#### **Standard Warranty Terms**

Base Product: The projector has a three-year limited equipment warranty. The U100/U100w projector lamp has a 1000-hour/one-year warranty.

First Customer Ship: May, 2015



SMART Technologies 3636 Research Road NW Calgary, AB T2L 1Y1 CANADA Support +1.403.228.5940 or Toll Free 1.866.518.6791 (Canada/U.S.) Support Fax +1.403.806.1256 www.smarttech.com/contactserviceparts www.smarttech.com

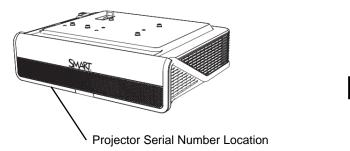
© 2015 SMART Technologies ULC. All rights reserved. SMART Board, smarttech and the SMART logo are trademarks or registered trademarks of SMART Technologies ULC in the U.S. and/or other countries. All other third-party product and company names are for identification purposes only and may be trademarks of their respective owners. Contents are subject to change without notice. 10/2015.

Identifying Your Product Using the Serial Number1	
Ordering Parts1	
Accessory Kit Parts	
U100/U100w Parts	
Optional Projector Mounting Hardware Kit Assembly (Part No. 1013576)	

i

## **Identifying Your Product Using the Serial Number**

To make sure that you have the correct service parts diagrams, you must verify the serial number of your U100-SBM600 or U100w-SBM600. When mounted, the projector serial number will be visible on the bottom of the projector just below the projector lens. An example of the serial number format is shown below.



B012HA27U0101

## **Ordering Parts**

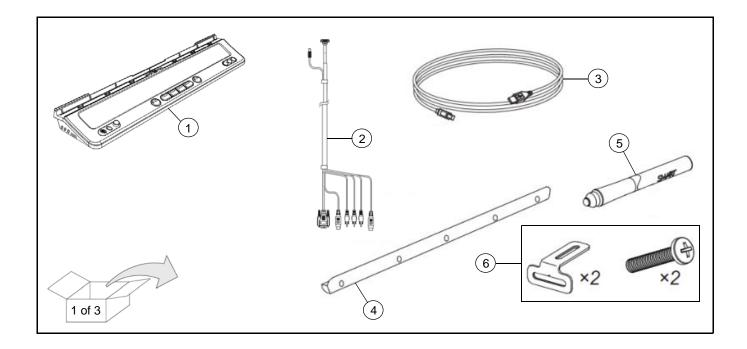
#### Customers

To order any of the parts in these service parts diagrams, contact your local reseller. To find a reseller near you, visit www.smarttech.com/where.

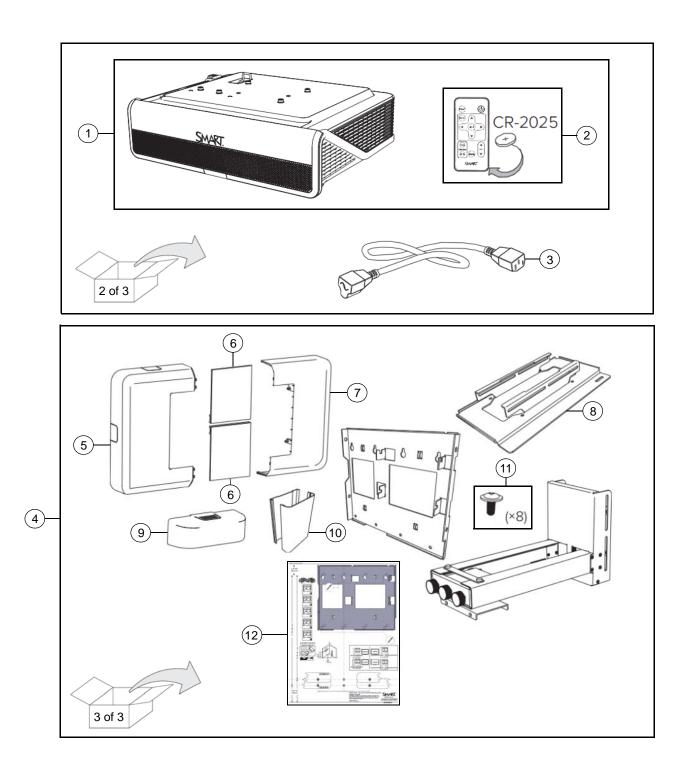
#### **Dealers and Distributors**

For specific technical and pricing enquiries in regards to these diagrams please contact our service parts department. Pricing is also available on-line via the SOURCE website (source.smarttech.com).

Web Form:www.smarttech.com/contactservicepartsPhone:1.888.42.SMARTInternational:+1.403.245.0333



ltem	Part No.	Qty	Description
1	FRU-PT-SBM600I	1	FRU, Pen Tray, SBM600i (with SMART projector controls) <b>NOTE:</b> Does not include the controller as it is attached to the back of the board.
2	1019332	1	Cable, pen tray to projector, SBM6, 12' (3.65 m)
3	93-00828-20	1	Cable, USB, A-B, 16' (5.0 m), SBX8
4	1009826	2	Bracket, wall mount, blue, SBX8/SBM6
5	RPEN-SBM6	1	Replacement Pens for SMART Board SBM600 Series - Set of Two
6	1020535	1	Assembly, SBM6 pen ledge / tray mounting hardware



ltem	Part No.	Qty	Description
1	FRU-U100-PJR	1	FRU, U100 projector only <b>NOTE:</b> Includes projector and item 2.
1	FRU-U100w-PJR	1	FRU, U100w projector only <b>NOTE:</b> Includes projector and item 2.

2	03-00131-20	1	Remote control NOTE: Battery not included with replacement remotes.
3	93-00630-20	1	Cable, power, North America, 14' 9" (4.5 m)
3	93-00632-20	1	Cable, power, United Kingdom, 14' 9" (4.5 m)
3	93-00631-20	1	Cable, power, Europe, 14' 9" (4.5 m)
3	93-00629-20	1	Cable, power, Australia, 14' 9" (4.5 m)
3	93-00634-20	1	Cable, power, Japan, 14' 9" (4.5 m)
3	93-00633-20	1	Cable, power, China, 14' 9" (4.5 m)
3	1018970	1	Cable, power, India, 14' 9" (4.5 m)
3	1018971	1	Cable, power, Saudi Arabia, 14' 9" (4.5 m)
3	1018972	1	Cable, power, Brazil, 14' 9" (4.5 m)
3	1025603	1	Cable, power, Chile and Italy, 14' 9" (4.5 m)
4	1026830	1	Assembly, mounting system, U100-U100w projection system
5	1027020	1	Wall cover, left, mounting system, projector, U100-U100w
6	1027022	2	Assembly, cover, boom arm slot, mounting system, projector, U100-U100w
7	1027019	1	Wall cover, right, mounting system, projector, U100-U100w
8	1027057	1	Projector holder plate, projector mounting system, U100-U100w
9	1027021	1	Cap, end, boom arm, mounting system, projector, U100-U100w
10	1027009	1	Cable channel kit for U100-U100w projector
11	1027086	1	Hardware, projector attachment, U100-U100w <b>NOTE:</b> Used to attach the projector holder plate to the projector and to attach the projector holder plate to the boom arm.
12		1	Mounting template, projector, U100-U100w, SB8 and SBM6 boards <b>NOTE:</b> Can be downloaded via the following link: www.smarttech.com/kb/170887
Not shown	1026952	1	Replacement lamp for U100 and U100w projectors
Not shown	1027015	1	Hardware, boom attachment, U100-U100w <b>NOTE:</b> Used to attach the wall plate to the boom arm.

