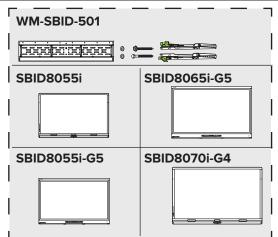
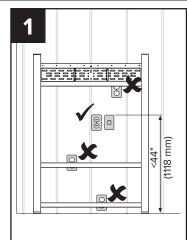
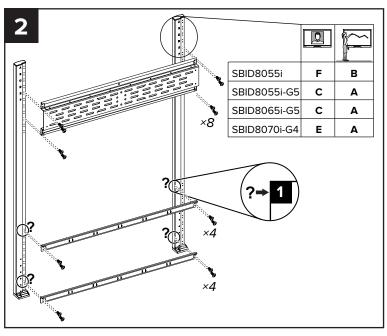
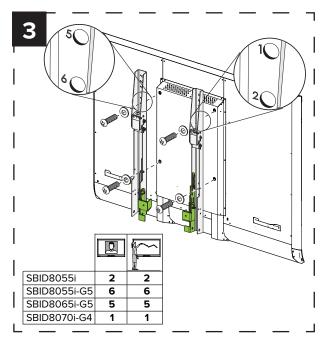
## WS-SBID-500

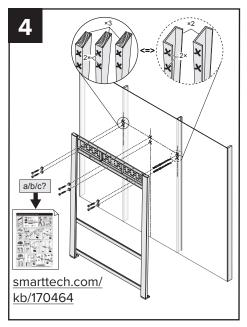


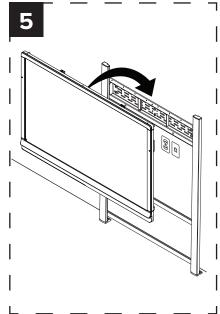


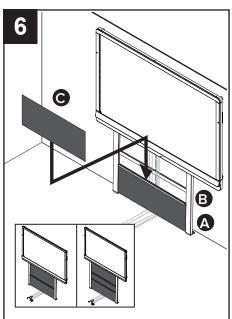






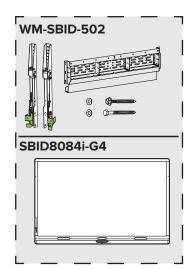


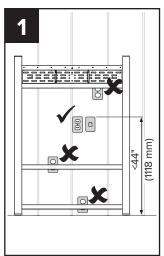


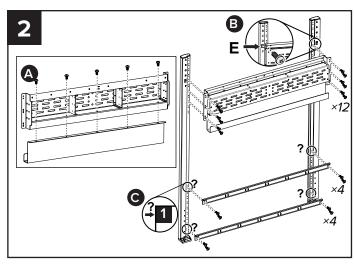


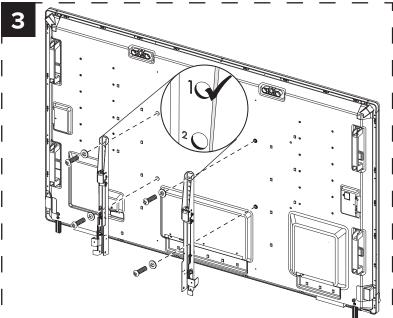


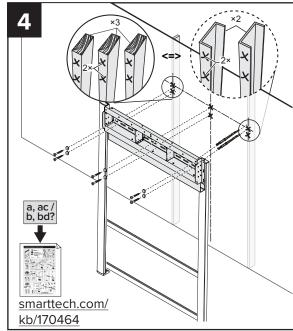
**CAUTION:** This wall mount or stand is intended for use with a display system with a maximum weight of 276 lb. (125 kg) and a maximum diagonal of 84" (214 cm). Use with products that are heavier than the maximum weight indicated may cause the mount and its accessories to collapse, resulting in possible personal injury.




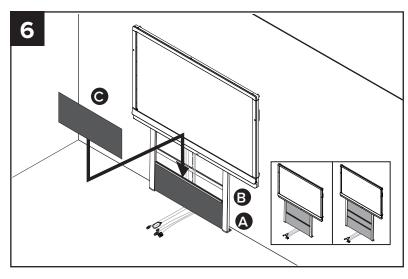














**CAUTION:** This wall mount or stand is intended for use with a display system with a maximum weight of 276 lb. (125 kg) and a maximum diagonal of 84" (214 cm). Use with products that are heavier than the maximum weight indicated may cause the mount and its accessories to collapse, resulting in possible personal injury.



smarttech.com/support smarttech.com/contactsupport

SMART